CAPITAL AREA TRANSIT SYSTEM FINANCIAL STATEMENTS DECEMBER 31, 2021



TABLE OF CONTENTS

	<u>PAGE</u>
INDEPENDENT AUDITORS' REPORT	1 - 3
MANAGEMENT'S DISCUSSION AND ANALYSIS	4 - 8
BASIC FINANCIAL STATEMENTS	
Statements of Net Position	9 – 10
Statements of Revenues, Expenses, and Changes in Net Position	11
Statement of Cash Flows	12 - 13
Statements of Fiduciary Net Position	14
Statements of Changes in Fiduciary Net Position	15
Notes to Financial Statements	16 - 40
REQUIRED SUPPLEMENTARY INFORMATION	
Schedule of Changes in Total Pension Liability and Related Ratios	41 – 42
Schedule of Contributions	43
Schedule of Investment Returns	44
OTHER INFORMATION	
Schedules of Financial Information	45 - 52
Schedule of Compensation, Benefits, and Other Payments to Agency Head	53
Independent Auditors' Report on Internal Control Over Financial Reporting and On Compliance and Other Matters Based on an Audit of Financial Statements Performed in Accordance with <i>Government Auditing Standards</i>	54 – 55
Independent Auditors' Report on Compliance for Each Major Program and on Internal Control over Compliance Required by the <i>Uniform Guidance</i>	56– 58
Schedule of Expenditures of Federal Awards	59
Notes to Schedule of Expenditures of Federal Awards	60
Schedule of Findings and Questioned Costs	61 - 71
Summary Schedule of Prior Audit Findings	72 - 78



A Professional Accounting Corporation

INDEPENDENT AUDITORS' REPORT

Board of Commissioners Capital Area Transit System Baton Rouge, Louisiana

Report on Audit of Financial Statements

Opinion

We have audited the accompanying financial statements of the business-type activity and the aggregate remaining fund information (the fiduciary fund) of the Capital Area Transit System (the System), a component unit of the City of Baton Rouge – Parish of East Baton Rouge, as of and for the years ended December 31, 2021 and 2020, and the related notes to the financial statements, which collectively comprise the System's basic financial statements as listed in the table of contents.

In our opinion, based on our audit and the report of another auditor, the financial statements referred to above present fairly, in all material respects, the respective financial position of the business-type activity and the aggregate remaining fund information (the fiduciary fund) of the Capital Area Transit System, as of December 31, 2021 and 2020, and the respective changes in financial position, and, where applicable, cash flows thereof for the year then ended in accordance with accounting principles generally accepted in the United States of America.

We did not audit the financial statements of the pension trust fund of the System, which represent 100 percent of the aggregate remaining fund information as of December 31, 2021 and 2020, and the respective changes in financial position, and where applicable, cash flows thereof for the years then ended. Those statements were audited by another auditor whose report has been furnished to us, and our opinion, insofar as it relates to the amounts included for the pension trust fund of the System, is based solely on the report of the other auditor.

Emphasis of Matter

As discussed in Note 15 to the financial statements, the 2021 and 2020 financial statements have been restated to correct a misstatement related to an Internal Revenue Service tax liability not previously recorded by the System. Our opinion is not modified with respect to this matter.

Basis for Opinion

We conducted our audit in accordance with auditing standards generally accepted in the United States of America and the standards applicable to financial audits contained in *Government Auditing Standards*, issued by the Comptroller General of the United States. Our responsibilities under those standards are further described in the Auditor's Responsibilities for the Audit of the Financial Statements section of our report. We are required to be independent of the System, and to meet our other ethical responsibilities, in accordance with the relevant ethical requirements relating to our audit. We believe that the audit evidence we have obtained is sufficient and appropriate to provide a basis for our audit opinions.



Responsibilities of Management for the Financial Statements

Management is responsible for the preparation and fair presentation of the financial statements in accordance with accounting principles generally accepted in the United States of America, and for the design, implementation, and maintenance of internal control relevant to the preparation and fair presentation of financial statements that are free from material misstatement, whether due to fraud or error. In preparing the financial statements, management is required to evaluate whether there are conditions or events, considered in the aggregate, that raise substantial doubt about the System's ability to continue as a going concern for twelve months beyond the financial statement date, including any currently known information that may raise substantial doubt shortly thereafter.

Auditor's Responsibilities for the Audit of the Financial Statements

Our objectives are to obtain reasonable assurance about whether the financial statements as a whole are free from material misstatement, whether due to fraud or error, and to issue an auditor's report that includes our opinions. Reasonable assurance is a high level of assurance but is not absolute assurance and therefore is not a guarantee that an audit conducted in accordance with generally accepted auditing standards and *Government Auditing Standards* will always detect a material misstatement when it exists. The risk of not detecting a material misstatement resulting from fraud is higher than for one resulting from error, as fraud may involve collusion, forgery, intentional omissions, misrepresentations, or the override of internal control. Misstatements are considered material if there is a substantial likelihood that, individually or in the aggregate, they would influence the judgment made by a reasonable user based on the financial statements.

In performing an audit in accordance with generally accepted auditing standards and Government Auditing Standards, we:

- Exercise professional judgment and maintain professional skepticism throughout the audit.
- Identify and assess the risks of material misstatement of the financial statements, whether due to fraud or error, and design and perform audit procedures responsive to those risks. Such procedures include examining, on a test basis, evidence regarding the amounts and disclosures in the financial statements.
- Obtain an understanding of internal control relevant to the audit in order to design audit procedures that are appropriate in the circumstances, but not for the purpose of expressing an opinion on the effectiveness of the System's internal control. Accordingly, no such opinion is expressed.
- Evaluate the appropriateness of accounting policies used and the reasonableness of significant accounting estimates made by management, as well as evaluate the overall presentation of the financial statements.
- Conclude whether, in our judgment, there are conditions or events, considered in the aggregate, that raise substantial doubt about the System's ability to continue as a going concern for a reasonable period of time.

We are required to communicate with those charged with governance regarding, among other matters, the planned scope and timing of the audit, significant audit findings, and certain internal control-related matters that we identified during the audit.

Required Supplementary Information

Accounting principles generally accepted in the United States of America require that the management's discussion and analysis, the schedule of changes in total pension liability and related ratios, the schedule of contributions, and the schedule of investment returns be presented to supplement the basic financial statements.



Such information is the responsibility of management and, although not a part of the basic financial statements, is required by the Governmental Accounting Standards Board who considers it to be an essential part of financial reporting for placing the basic financial statements in an appropriate operational, economic, or historical context. We and another auditor have applied certain limited procedures to the required supplementary information in accordance with auditing standards generally accepted in the United States of America, which consisted of inquiries of management about the methods of preparing the information and comparing the information for consistency with management's responses to our inquiries, the basic financial statements, and other knowledge we obtained during our audit of the basic financial statements. We do not express an opinion or provide any assurance on the information because the limited procedures do not provide us with sufficient evidence to express an opinion or provide any assurance.

Supplementary Information

Our audit was conducted for the purpose of forming opinions on the financial statements that collectively comprise the System's basic financial statements. The schedule of expenditures of federal awards, on page 59, is as required by Title 2 U.S. Code of Federal Regulations Part 200, Uniform Administrative Requirements, Cost Principles, and Audit Requirements for Federal Awards is presented for purposes of additional analysis and is not a required part of the basic financial statements. The schedule of compensation, benefits, and other payments to agency head, on page 53, is required by Louisiana Revised Statute (LRS) 24:513A, is also presented for purposes of additional analysis and is not a required part of the basic financial statements. The schedules of financial information, on pages 45 through 52, are required by the Federal Transit Administration and are presented for purposes of additional analysis and is not a required part of the basic financial statements. Such information is the responsibility of management and was derived from and relates directly to the underlying accounting and other records used to prepare the basic financial statements. The information has been subjected to the auditing procedures applied in the audit of the basic financial statements and certain additional procedures, including comparing and reconciling such information directly to the underlying accounting and other records used to prepare the basic financial statements or to the basic financial statements themselves, and other additional procedures in accordance with auditing standards generally accepted in the United States of America. In our opinion, the schedule of expenditures of federal awards, the schedule of compensation, benefits, and other payments to agency head, and the schedules of financial information are fairly stated, in all material respects, in relation to the basic financial statements as a whole.

Other Reporting Required by Government Auditing Standards

In accordance with *Government Auditing Standards*, we have also issued our report dated June 15, 2023, on our consideration of Capital Area Transit System's internal control over financial reporting and on our tests of its compliance with certain provisions of laws, regulations, contracts, and grant agreements and other matters. The purpose of that report is to describe the scope of our testing of internal control over financial reporting and compliance and the results of that testing and not to provide an opinion on the effectiveness of the System's internal control over financial reporting or on compliance. That report is an integral part of an audit performed in accordance with *Government Auditing Standards* in considering the System's internal control over financial reporting and compliance.

June 15, 2023

Baton Rouge, Louisiana

Postlethinite & Nesterille

CAPITAL AREA TRANSIT SYSTEM

MANAGEMENT DISCUSSION AND ANALYSIS

DECEMBER 31, 2021 AND 2020

As financial management of the Capital Area Transit System (the System) we offer readers of these financial statements an overview and analysis of the System's financial activities. This document focuses on the current year's activities of the business-type activity, resulting changes, and currently known facts in comparison with the previous two years of financial information.

Financial Highlights

The System's net position was \$41,664,639, as of December 31, 2021, representing a decrease of approximately \$826,000, or 2%, from that of December 31, 2020. The decrease resulted from increases in in expenses (primarily contractual services and liability costs), as well as a decline in the System's federal operating subsidy. In 2020, the System received approximately \$17,650,000 under the CARES Act to respond to and recover from the COVID-19 pandemic. The net position at December 31, 2020 was \$42,490,438 (as restated) which was an increase of approximately \$9,533,000, or approximately 29%, from December 31, 2019.

During 2021, the tax collector notified the System that it, in error, had received excess property tax revenues as part of the 2020 property tax assessment. As a result, the System owed approximately \$594,000 to the tax collector as a refund of the overpayments received. During 2022 the Internal Revenue Service notified the System that there were amounts due from fiscal year 2017 of approximately \$516,000. The accounts payable and accrued expenses and ad valorem tax revenue were restated at December 31, 2020 to correct for these items.

As discussed in Note 15, the financial statements are being reissued to reflect an Internal Revenue Service obligation brought to the attention of management after the issuance of this report originally dated June 30, 2022.

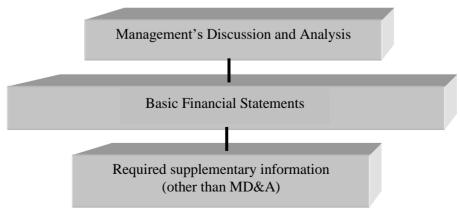
A substantial portion of the net position is invested in capital assets representing approximately 44% and 41% of total net position for the years ended December 31, 2021 and 2020, respectively.

Federal operating subsidy revenue was \$6,080,896, \$17,651,475, and \$7,678,196 for 2021, 2020 and 2019, respectively.

Gain (loss) before capital contributions (as restated) was \$(3,610,613), \$8,566,329 and (\$1,354,026) for 2021, 2020 and 2019, respectively.

Overview of the Financial Statements

This financial report consists of three parts: management's discussion and analysis (this section), the basic financial statements (including the notes to the financial statements) and required supplementary information.



CAPITAL AREA TRANSIT SYSTEM

MANAGEMENT DISCUSSION AND ANALYSIS

DECEMBER 31, 2021 AND 2020

The financial statements provide both long-term and short-term information about the System's overall financial status. The financial statements also include notes that explain some of the information in the financial statements and provide more detailed data. The statements are followed by a section of required supplementary information that further explains and supports the information in the financial statements required by Governmental Accounting Standards Board (GASB). The System maintains two different funds: a proprietary fund (a business-type activity) and a fiduciary fund.

The System is a political subdivision of the State of Louisiana which is independently governed by a Board of Commissioners authorized by state statute. For financial statement purposes, the System is determined to be a component unit of the City of Baton Rouge - Parish of East Baton Rouge (City-Parish) under criteria established by GASB Codification Section 2100.

Proprietary Fund. The System has one type of proprietary fund, an enterprise fund, which is used to report the same functions presented as business-type activities; for the System, the fund accounts for all transit activity.

The System's proprietary fund financial statements are prepared on the accrual basis of accounting in conformity with accounting principles generally accepted in the United States of America (GAAP) as applied to government units. Under this basis of accounting, revenues are recognized in the period in which they are earned, expenses are recognized in the period in which they are incurred, and depreciation of assets is recognized in the statement of revenues, expenses, and changes in net position.

The statement of net position reports the System's net position. Net position, which is the difference between the System's assets, deferred outflows of resources, and liabilities and deferred inflows of resources, is one way to measure the System's financial health or position. The net position is classified into three categories: net investment in capital assets, restricted, and unrestricted. The System's restricted net position consists of its net pension asset.

Fiduciary Fund. The System has one type of fiduciary fund, a pension trust fund. The fiduciary fund assets are not available to finance transit operations. The accounting used for fiduciary funds is much like that used for proprietary funds.

Basic Financial Statements

The basic financial statements present information for the System as a whole, in a format designed to make the statements easier for the reader to understand. The statements in this section include the statements of net position; the statements of revenues, expenses, and changes in net position; and the statements of cash flows.

The statements of net position present the current and long-term portions of assets and liabilities separately. The difference between total assets, deferred outflows, total liabilities, and deferred inflows is net position and may provide a useful indicator of whether the financial position of the System is improving or deteriorating.

The statements of revenues, expenses, and changes in net position present information showing how the System's net position changed as a result of current year operations. Regardless of when cash is affected, all changes in net position are reported when the underlying transactions occur. As a result, there are transactions included that will not affect cash until future fiscal periods.

The statements of cash flows present information showing how the System's cash changed because of current year operations. The statements of cash flows are prepared using the direct method and include the reconciliation of operating loss to net cash used in operating activities (indirect method).

CAPITAL AREA TRANSIT SYSTEM MANAGEMENT DISCUSSION AND ANALYSIS DECEMBER 31, 2021 AND 2020

Financial Analysis of the System

The table below summarizes the System's net position as of December 31, 2021, 2020 and 2019:

Condensed Statements of Net Position as of December 31, 2021, 2020 and 2019

		(restated)	(restated)
	2021	2020	2019
Assets			
Current and other assets	\$ 27,525,074	\$ 29,789,116	\$ 19,512,034
Capital assets	20,077,162	19,567,834	22,127,639
Net pension asset	4,436,649	4,169,876	2,536,264
Total assets	52,038,885	53,526,826	44,175,937
Deferred outflows - pension related	1,164,137	676,430	496,897
Liabilities			
Current liabilities	3,147,790	2,902,054	3,271,969
Non-current liabilities			
Due within one year	2,269,678	2,365,654	2,411,488
Due in more than one year	3,373,518	4,194,222	4,565,598
Total liabilities	8,790,986	9,461,930	10,249,055
Deferred inflows - pension related	2,747,397	2,250,888	1,466,624
Net position			
Net investment in capital assets	18,492,064	17,373,852	19,338,656
Restricted for pension asset	4,436,649	4,169,876	2,536,264
Unrestricted	18,735,926	20,946,710	11,082,235
Total net position	\$ 41,664,639	\$ 42,490,438	\$ 32,957,155

The System's total net position increased from \$32,957,155 at December 31, 2019 to \$42,490,438 at December 31, 2020 and decreased to \$41,664,639 at December 31, 2021. The fluctuations in net position between 2019/2020 was primarily a result of the increased federal operating subsidy received through the CARES Act in 2020 as a result of the COVID-19 pandemic. The fluctuation in net position between 2020/2021 is primarily a result of the decreased federal operating subsidy received through the CARES Act in 2020. Additionally, the System's primary revenue is a 10.6 millage ad valorem tax passed on April 21, 2012 (renewed for 10 years in 2021). Approximately 44%, 41% and 58% of the System's net position as of December 31, 2021, 2020 and 2019, respectively, reflects investment in capital assets less any outstanding debt (lease payable) used to acquire those assets (primarily transportation vehicles). The System uses these assets to provide services to the public, consequently these assets are not available for future spending. Although the System's investment in its capital assets is reported net of related debt, it should be noted that the resources needed to repay this debt must be provided from other sources, since the capital assets themselves cannot be used to liquidate these liabilities.

CAPITAL AREA TRANSIT SYSTEM MANAGEMENT DISCUSSION AND ANALYSIS DECEMBER 31, 2021 AND 2020

The table below summarizes the changes in net position as of December 31, 2021, 2020 and 2019:

Condensed Statements of Changes in Net Position for the years ended December 31, 2021, 2020 and 2019

		(restated)	(restated)
	2021	2020	2019
<u>OPERATING REVENUE</u>			
Charges for services	\$ 641,546	\$ 497,405	\$ 1,940,527
Advertising revenue	565,288	490,874	461,633
Total operating revenue	1,206,834	988,279	2,402,160
DIRECT OPERATING EXPENSES			
Operating expenses	29,462,131	27,927,853	29,834,833
Depreciation	3,128,340	3,109,705	2,973,663
Total direct operating expenses	32,590,471	31,037,558	32,808,496
LOSS FROM OPERATIONS	(31,383,637)	(30,049,279)	(30,406,336)
NON-OPERATING REVENUES (EXPENSES)			
Interest and other expenses	(58,320)	(71,388)	(117,626)
Interest and other income	311,533	275,042	426,414
Hotel/motel tax	1,182,167	1,045,028	1,361,266
Ad valorem tax revenue	19,636,853	19,124,036	18,836,541
Government operating grants:			
Federal operating subsidy	6,080,896	17,651,475	7,678,196
Planning and technical study grants	69,895	41,415	317,519
Transfers from Primary Government	550,000	550,000	550,000
	27,773,024	38,615,608	29,052,310
GAIN (LOSS) BEFORE CAPITAL CONTRIBUTIONS	(3,610,613)	8,566,329	(1,354,026)
<u>CAPITAL CONTRIBUTIONS</u>	2,784,814	966,954	2,833,442
INCOME (LOSS) AFTER CAPITAL			
<u>CONTRIBUTIONS</u>	(825,799)	9,533,283	1,479,416
NET POSITION, BEGINNING OF YEAR	42,490,438	32,957,155	31,477,739
NET POSITION, END OF YEAR	\$ 41,664,639	\$ 42,490,438	\$ 32,957,155

The System's operating revenues increased approximately \$219,000 or 22% between 2020 and 2021. This was attributable to some recovery from the COVID-19 pandemic which resulted in a reduction in ridership and fares not being charged for a significant portion of 2020. Operating revenues between 2019 and 2020 decreased approximately \$1,414,000 or 59%. As noted above, this was attributable to the COVID-19 pandemic.

CAPITAL AREA TRANSIT SYSTEM

MANAGEMENT DISCUSSION AND ANALYSIS

DECEMBER 31, 2021 AND 2020

Direct operating expenses increased approximately \$1,553,000, or approximately 5%, from \$31,037,558 to \$32,590,571 between 2020 and 2021. Key factors attributable to this increase include additional workers comp claims expense and professional services fees associated with the tax renewal, and contract negotiations. Direct operating expenses decreased approximately \$1,771,000 or approximately 5%, from \$32,808,496 to \$31,037,558 between 2019 and 2020. This is primarily attributable to less transportation costs related to the COVID-19 pandemic and lower pension costs as a result of changes in actuarial assumptions related to the net pension asset.

Non-operating grant revenue decreased by approximately \$11.5 million, or 65%, from \$17,692,890 to \$6,150,791 between 2020 and 2021. This is primarily due to the decrease federal operating subsidy received through the CARES Act in 2020 because of the COVID-19 pandemic. Non-operating grant revenue increased by approximately \$9.7 million, or 121%, from \$7,995,715 to \$17,692,890 between 2019 and 2020. As noted above, this is primarily due to the increased federal operating subsidy received through the CARES Act in 2020.

Capital Asset and Debt Administration

The System's capital assets, net of accumulated depreciation, totaled \$20,077,162, \$19,567,834 and \$22,127,639 as of December 31, 2021, 2020 and 2019, respectively. Capital assets include structures, bus shelters, buses and equipment. Capital asset additions were approximately \$3,638,000, or 18% of the book value of all capital assets in 2021 and \$549,900 or approximately 5.5% of the book value of all capital assets in 2020. Additions in 2021 primarily resulted from the purchase of three buses and ten vehicles as well as some property and software costs associated with a new enterprise resource system. Additions in 2020 were primarily related to the purchase of four buses and five vehicles.

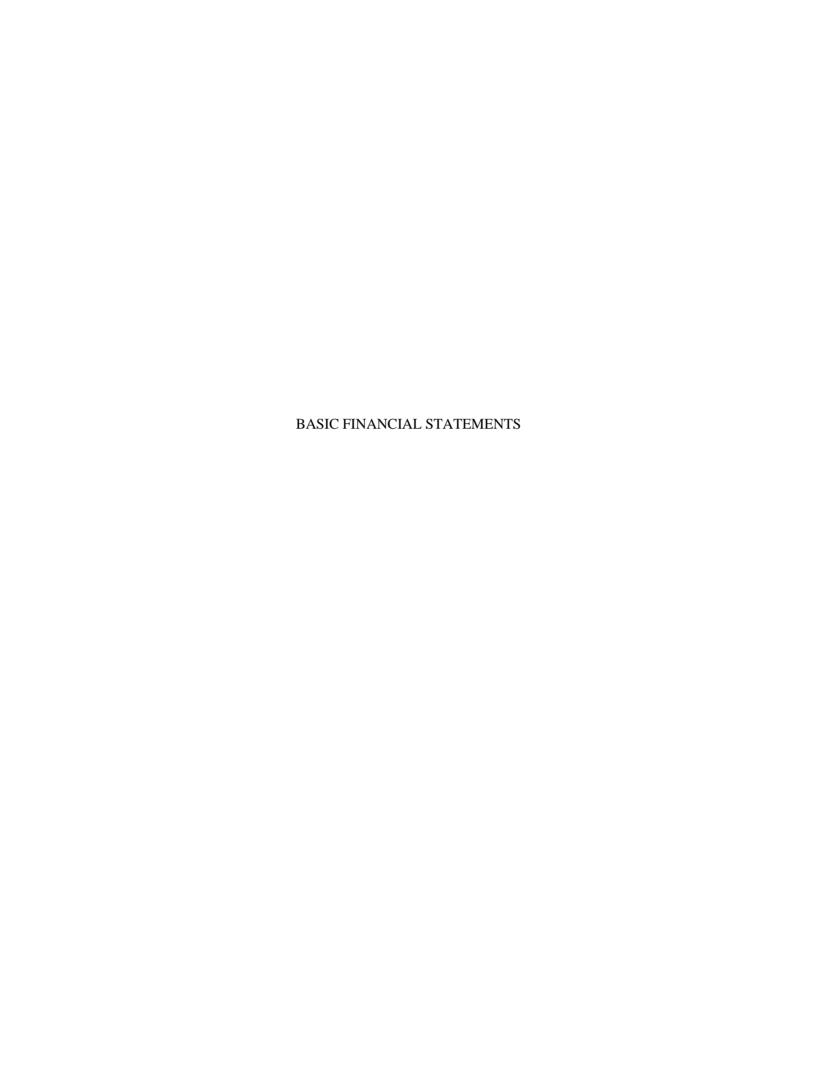
At the end of the calendar year 2021, the System had a capital lease payable outstanding of \$1,585,098, compared to \$2,193,982 as of December 31, 2020. This decrease reflects principal payments on the lease payable that were made according to the repayment schedule. No new debt was issued during 2021. Long-term debt also includes the System's self-insurance claims payable of \$3,300,815, \$3,515,242, and \$3,436,991 at December 31, 2021, 2020 and 2019, respectively. Claims payable fluctuate as a result of timing of the reporting of claims and the number and dollar amount of claims outstanding.

Financial Outlook

On April 21, 2012, the voters of the municipalities of Baton Rouge and Baker approved a 10.6 mill ad valorem tax. This tax was renewed in 2021 for 10 years. Estimated net taxes to be collected for 2022 are \$19 million. Taxes to be collected will be net of the collection fee of 4.5% and required contributions to state pension plans. This dedicated revenue source provides budgetary stability to the System and serves as a primary source of revenues to support operations and provide the local matching funds as required under the Federal grant terms. Without the approval of the voters this would have a significant impact on the System and the services it provides.

Contacting the System's Management

This financial report is designed to provide the community, the Metropolitan Council of the City- Parish, and other interested parties with a general overview of the System's finances and to demonstrate the System's accountability for the money it receives. If you have questions about this report or need additional financial information, contact the System at (225) 389-8920.



STATEMENTS OF NET POSITION DECEMBER 31, 2021 AND 2020

		2021		(Restated) 2020
CURRENT ASSETS				
Cash and cash equivalents	\$	5,959,267	\$	10,019,768
Accounts receivable, net	*	236,995	4	316,182
Ad valorem tax receivable, net		18,049,039		18,684,894
Due from other governments		2,393,417		99,865
Prepaid expenses		179,984		131,898
Inventory		706,372		536,509
Total current assets		27,525,074		29,789,116
NON-CURRENT ASSETS				
Capital assets, net of accumulated depreciation		20,077,162		19,567,834
Net pension asset		4,436,649		4,169,876
Total non-current assets	-	24,513,811		23,737,710
Total assets		52,038,885		53,526,826
DEFERRED OUTFLOWS OF RESOURCES - Pension related		1,164,137		676,430
Total assets and deferred outflows of resources	\$	53,203,022	\$	54,203,256

	 2021	((Restated)
CURRENT LIABILITIES			
Accounts payable and accrued expenses	\$ 3,147,790	\$	2,902,054
Accrued compensated absences	757,283		850,652
Claims payable and related liabilities	889,303		906,118
Capital lease payable	 623,092		608,884
Total current liabilities	5,417,468		5,267,708
NON-CURRENT LIABILITIES			
Claims payable and related liabilities, less current portion	2,411,512		2,609,124
Capital lease payable, less current portion	962,006		1,585,098
Total non-current liabilities	 3,373,518		4,194,222
Total liabilities	 8,790,986		9,461,930
DEFERRED INFLOWS OF RESOURCES - Pension related	 2,747,397		2,250,888
NET POSITION			
Net investment in capital assets	18,492,064		17,373,852
Restricted for pension obligations	4,436,649		4,169,876
Unrestricted	 18,735,926		20,946,710
Total net position	 41,664,639		42,490,438
Total liabilities, deferred inflows of resources and net position	\$ 53,203,022	\$	54,203,256

STATEMENTS OF REVENUES, EXPENSES AND CHANGES IN NET POSITION FOR THE YEARS ENDED DECEMBER 31, 2021 AND 2020

		2021	(Restated) 2020
<u>OPERATING REVENUE</u>	-		
Charges for services - passenger fares	\$	641,546	\$ 497,405
Advertising revenue		565,288	490,874
Total operating revenue		1,206,834	988,279
DIRECT OPERATING EXPENSES			
Personnel services and fringe benefits		16,782,664	17,095,059
Retirement contributions to other plans		570,097	568,145
Supplies, fuel and other bus related expenses		5,728,113	5,308,790
Contractual services and liability costs		6,358,837	4,801,485
Depreciation		3,128,340	3,109,705
Miscellaneous		22,420	154,374
Total direct operating expenses		32,590,471	31,037,558
LOSS FROM OPERATIONS		(31,383,637)	(30,049,279)
NON-OPERATING REVENUES (EXPENSES)			
Interest expense		(58,320)	(71,388)
Interest income		7,761	55,480
Other revenue		303,772	219,562
Hotel/motel tax		1,182,167	1,045,028
Ad valorem tax revenue		19,636,853	19,124,036
Government operating grants:			
Federal operating subsidy		6,080,896	17,651,475
Planning and technical study grants		69,895	41,415
Operating transfers from primary government		550,000	550,000
Total non-operating revenues (expenses)		27,773,024	38,615,608
GAIN (LOSS) BEFORE CAPITAL CONTRIBUTIONS		(3,610,613)	8,566,329
CAPITAL CONTRIBUTIONS		2,784,814	 966,954
INCOME (LOSS) AFTER CAPITAL CONTRIBUTIONS		(825,799)	9,533,283
NET POSITION, BEGINNING OF YEAR (RESTATED)		42,490,438	 32,957,155
NET POSITION, END OF YEAR	\$	41,664,639	\$ 42,490,438

STATEMENTS OF CASH FLOWS FOR THE YEARS ENDED DECEMBER 31, 2021 AND 2020

	2021	2020
CASH FLOWS FROM OPERATING ACTIVITIES		
Receipts from customers	\$ 720,733	\$ 337,552
Receipts from other sources	565,288	490,874
Payments to suppliers and others	(12,296,010)	(11,316,451)
Payments for employees and payroll taxing agencies	(17,134,004)	(18,024,400)
Net cash used in operating activities	(28,143,993)	(28,512,425)
CASH FLOWS FROM NON-CAPITAL FINANCING ACTIVITIE	<u>ES</u>	
Operating subsidies received from other governments	3,857,239	18,205,388
Ad valorem taxes	19,702,611	18,265,639
Hotel/motel tax	1,182,167	1,045,028
Other revenue	303,772	219,562
Operating transfers from primary government	550,000	550,000
Net cash provided by non-capital financing activities	25,595,789	38,285,617
CASH FLOWS FROM CAPITAL AND RELATED FINANCING.	ACTIVITIES	
Capital contributions received	2,784,814	966,954
Payments on capital leases	(608,884)	(595,001)
Acquisition of capital assets	(3,637,668)	(549,748)
Interest paid on capital debt	(58,320)	(61,273)
Net cash used in capital and related	<u></u>	
financing activities	(1,520,058)	(239,068)
CASH FLOWS FROM INVESTING ACTIVITIES		
Interest received	7,761	55,480
Net cash provided by investing activities	7,761	55,480
NET CHANGE IN CASH AND CASH EQUIVALENTS	(4,060,501)	9,589,604
CASH AND CASH EQUIVALENTS, BEGINNING OF YEAR	10,019,768	430,164
CASH AND CASH EQUIVALENTS, END OF YEAR	\$ 5,959,267	\$ 10,019,768

STATEMENTS OF CASH FLOWS FOR THE YEAS ENDED DECEMBER 31, 2021 AND 2020

	2021	2020
RECONCILIATION OF NET OPERATING LOSS TO NET		
CASH USED IN OPERATING ACTIVITIES		
Loss from operations	\$ (31,383,637)	\$ (30,049,279)
Adjustments to reconcile net operating loss to net cash used in		
operating activities		
Depreciation	3,128,340	3,109,705
Bad debt expense	-	1,150
Retirement contributions to other plans	570,097	568,145
Change in accounts receivable	79,187	(159,853)
Change in prepaid expenses	(48,086)	(34,343)
Change in inventory	(169,863)	(122,501)
Change in net pension asset	(266,773)	(1,633,612)
Change in deferred outflows	(487,707)	(179,533)
Change in deferred inflows	496,509	784,264
Change in accounts payable and accrued expenses	152,367	(874,819)
Change in provision for claims liability	 (214,427)	 78,251
Net cash used in operating activities	\$ (28,143,993)	\$ (28,512,425)

STATEMENTS OF FIDUCIARY NET POSITION PENSION TRUST FUND DECEMBER 31, 2021 AND 2020

ASSETS

	 2021	 2020
Cash and cash equivalents	\$ 1,311,187	\$ 650,917
Contributions receivable	6,723	58,374
Investments:		
Equities	17,125,476	15,712,806
Fixed income	2,013,849	930,658
Annuities	988,635	 1,084,023
Total assets	21,445,870	 18,436,778
<u>LIABILITIES</u>		
Total liabilities		 -
Net position	\$ 21,445,870	\$ 18,436,778

STATEMENTS OF CHANGES IN FIDUCIARY NET POSITION PENSION TRUST FUND DECEMBER 31, 2021 AND 2020

	2021		2020	
ADDITIONS				
Contributions:				
Employer contributions	\$	725,960	\$	726,785
Employee contributions		600,797		639,979
Total contributions		1,326,757		1,366,764
Investment income:				
Interest and dividend income		229,388		209,829
Class action settlements		(1,020)		3,603
Net change in fair value		2,655,331		2,101,092
		2,883,699		2,314,524
Less: investment expense		(212,409)		(170,700)
Net investment income		2,671,290		2,143,824
Total additions		3,998,047		3,510,588
<u>DEDUCTIONS</u>				
Benefits paid to participants, including refunds				
of member contributions		814,849		830,563
Administrative expenses		174,106		141,898
Total deductions		988,955		972,461
CHANGE IN NET POSITION		3,009,092		2,538,127
NET POSITION, BEGINNING OF YEAR		18,436,778		15,898,651
NET POSITION, END OF YEAR	\$	21,445,870	\$	18,436,778

1. Summary of Significant Accounting Policies

Capital Area Transit System is a corporation that was created by East Baton Rouge Parish (the Parish) to provide bus transportation services. In 2004, the Louisiana State Legislature enacted House Bill 1682, Act 581, to recognize the System as a political subdivision and provide that all its assets are public property.

Financial Reporting Entity

The Governmental Accounting Standards Board (GASB) is the accepted standards-setting body for establishing governmental accounting and financial reporting. GASB Codification Section 2100, establishes criteria for determining the governmental reporting entity and component units that should be included within the reporting entity. The basic criteria are as follows:

- 1. Legal status of the potential component unit
- 2. Financial accountability:
 - a) The primary government appoints a voting majority of the organization's governing body and (1) it is able to impose its will on that organization or (2) there is a potential for the organization to provide specific financial benefits to, or impose specific financial burdens on, the primary government.
 - b) The primary government is financially accountable if an organization is fiscally dependent on and there is a potential for the organization to provide specific financial benefits to, or impose specific financial burdens on, the primary government regardless of whether the organization has (1) a separately elected governing board, (2) a governing board appointed by a higher level of government, or (3) a jointly appointed board.
 - c) The primary government is financially accountable for a legally separate organization if the primary government's holding of a majority equity interest in that organization does not meet the definition of an investment.
- 3. Misleading to exclude: Paragraph 111 of Section 2100 covers other potential component units for which the nature and significance of their relationship with the primary government are such that exclusion would cause the reporting entity's financial statements to be misleading.

Based on the previous criteria, the System is considered a discretely presented component unit of the financial reporting entity of the City of Baton Rouge - Parish of East Baton Rouge. The accompanying financial statements reflect the activity of the System.

Based on the previous criteria, the System's management has included the Capital Area Transit System Employees' Pension Trust Fund as a blended component unit within the financial statements of the System. The Capital Area Transit System Employees' Pension Trust Fund (the Plan) exists for the benefit of current and former System employees who are members of the Plan. The Plan is governed by an equal number of Employer Trustees and Union Trustees. Currently, the Plan is governed by a four-member board composed of two members representing the Employer Trustees and two members elected as Union Trustees. The Plan is funded by the investment of the contributions from the System and member employees who are obligated to make contributions to the Plan. The Plan issued a separate audit reports for the years ended December 31, 2021 and 2020 which can be obtained at the following address: Ms. Dwana Williams, Interim CEO, Capital Area Transit System, 350 N. Donmoor Ave., Baton Rouge, LA 70806.

1. Summary of Significant Accounting Policies (continued)

Basis of Presentation and Accounting

The System's basic financial statements consist of the Proprietary Fund and the Pension Trust Fund, and the related notes to the financial statements. The statements are prepared in accordance with accounting principles generally accepted in the United States of America as applied to governmental units and promulgated by the Government Accounting Standards Board (GASB) Codification of Governmental Accounting and Financial Reporting Standards.

The Proprietary Fund and the Pension Trust Fund financial statements are reported using the economic resource measurement focus and the accrual basis of accounting. Revenues are recorded when earned and expenses are recorded when a liability has been incurred, regardless of the timing of the related cash flows. Property taxes are recognized when a legally enforceable claim arises. Grants and similar items are recognized as revenue as soon as all eligibility requirements imposed by the provider have been met.

The accounts of the System are organized and operated on the basis of funds. A fund is an independent fiscal and accounting entity with a self-balancing set of accounts. Fund accounting segregates funds according to their intended purpose and is used to aid management in demonstrating compliance with finance-related legal and contractual provisions. Funds are maintained consistent with legal and managerial requirements. Funds can be classified into two categories: enterprise and fiduciary. The System has no governmental funds. A further explanation of the funds and their reporting classifications follows:

Proprietary Fund

Enterprise Fund - Enterprise funds are used to account for operations: (a) that are financed and operated in a manner similar to private business enterprises, where the intent of the governing body is that the costs (expenses, including depreciation and amortization) of providing goods or services to the general public on a continuing basis be financed or recovered primarily through user charges; or (b) where the governing body has decided that periodic determination of revenue earned, expenses incurred, and/or changes in net position is appropriate for capital maintenance, public policy, management control, accountability, or other purposes.

Proprietary funds distinguish operating revenues and expenses from non-operating items. Operating revenues and expenses generally result from providing services in connection with a proprietary fund's principal ongoing operations. Operating expenses of proprietary funds include the costs of services, administrative expenses and depreciation of capital assets. All revenues and expenses not meeting this definition are reported as non-operating revenues and expenses.

Fiduciary Fund

The Pension Trust Fund is used to account for the accumulation of contributions for a defined benefit, single employer pension plan providing retirement benefits to qualified employees.

The Pension Trust Fund's financial statements are prepared on the accrual basis of accounting. Contributions from the System and its employees are recognized as revenue in the period in which employees provide service to the System. Benefits and refunds are recognized when due and payable in accordance with the terms of the Plan.

1. Summary of Significant Accounting Policies (continued)

Cash and Investments

Cash and cash equivalents can include demand deposit account balances, certificates of deposit and U.S. government securities with maturities of 90 days or less from the date purchased.

Investments are reported at fair value. Securities traded on a national or international exchange are valued at the last reported sales price at current exchange rates. Annuities are reported at contract/reporting value based on a discounted cash flow valuation. The corporate equity mutual funds are valued using net asset value per share.

Inventories

Inventories, principally repair parts and supplies, are stated at cost, which approximates market. Cost is determined by the average cost method.

Capital Assets

Capital Assets are recorded at historical cost. The System maintains a \$5,000 threshold for capitalizing assets. Depreciation is charged to expense over the estimated useful lives of the assets and is determined using the straight-line method. Expenditures for maintenance and repairs which do not materially extend the useful life of the asset are charged to expense as incurred. Useful lives for equipment used in computing depreciation range from 3 years to 15 years. Useful lives for facilities and structures used in computing depreciation range from 5 years to 10 years.

Federal Grants and Dedicated Taxes

Federal grants are made available to the System for the acquisition of public transit facilities, buses, and other transit equipment. Unrestricted operating grants and grants restricted as to purpose, but not contingent on the actual expenditures of funds, are recognized at that point in time when the right to the funds becomes irrevocable. Where the allowable expenditure of funds is the prime factor for determining the eligibility for the grant proceeds, the revenue is recognized at the time when the allowable expenditure is incurred.

In addition to federal grants, the System is the recipient of monies established under LRS 47:302.29(B) and LRS 47:322.1, which set aside the Louisiana state sales tax on hotel occupancy. These monies are provided to the East Baton Rouge Parish Community Improvement Fund (Improvement Fund). The System's share of these funds shall not be used to displace, replace, or supplant funds previously appropriated or otherwise used for urban mass transit purposes. The monies in the Improvement Fund are appropriated annually by the Louisiana State Legislature. In addition, the System also receives monies from the East Baton Rouge Enhancement Fund (Enhancement Fund), which has similar restrictions and was created by the Louisiana State Legislature.

1. Summary of Significant Accounting Policies (continued)

Compensated Absences

Administrative employees earn paid time off in varying amounts according to continuing years of service as follows:

Years of Service	Equivalent Days	Accrual Rate Per Pay Period
0 - 1	20.00	6.15
1 - 5	22.00	6.77
5 - 12	25.00	7.69
12 - 20	30.00	9.23
20+	35.00	10.77

Administrative employees are not limited to a maximum number of hours for accrual of leave time.

With the new collective bargaining agreement, effective June 2018, union employees began to earn paid time off in varying amounts according to continuing years of service as follows:

		Equivalent
Years of Service	Days	Hours
0 - 1	5.00	40.00
1 - 5	10.00	80.00
5 - 12	15.00	120.00
12 - 20	20.00	160.00
20+	25.00	200.00

Any unused paid time off not taken by December 31st is not carried over. The balance at year end for union employees must be paid to the employee by April 1st of the following calendar year and is included in the compensated absence liability.

Estimates

The preparation of financial statements in conformity with accounting principles generally accepted in the United States of America requires management to make estimates and assumptions that affect the reported amounts of assets and liabilities and disclosure of contingent assets and liabilities at the date of the financial statement and the reported amounts of revenues and expenditures during the reporting period. Actual results could differ from those estimates.

1. Summary of Significant Accounting Policies (continued)

Pensions

For purposes of measuring the net pension liability, deferred outflows of resources and deferred inflows of resources related to pensions, and pension expense, information about the fiduciary net position of the Capital Area Transit System Employees' Pension Trust Fund and additions to/deductions from the fund's fiduciary net position have been determined on the same basis as they are reported by the Pension Trust Fund. For this purpose, benefit payments (including refunds of employee contributions) are recognized when due and payable in accordance with the benefit terms.

Net Position

Net position represents the difference between assets plus deferred outflows and liabilities plus deferred inflows. Net investment in capital assets consists of capital assets, net of accumulated depreciation reduced by the outstanding balance of any debt proceeds used for the acquisition, construction, or improvement of those assets. Net position is reported as restricted when there are limitations imposed on their use by external parties such as creditors, grantors, laws or regulations of other governments. Restricted net position reflects the System's net pension asset.

When expenses are incurred for purposes for what both restricted and unrestricted amounts are available, the System uses restricted amounts first, followed by unrestricted amounts.

Deferred Outflows/Inflows of Resources

The Statement of Financial Position will often report a separate section for deferred outflows and (or) deferred inflows of financial resources. Deferred outflows of resources, represents a consumption of net position that applies to a future period(s) and so will not be recognized as an outflow of resources (expense/expenditure) until then. Deferred inflows of resources represent an acquisition of net position that applies to a future period(s) and so will not be recognized as an inflow of resources (revenue) until that time.

Receivables

Uncollectible amounts due for customer receivables are recognized as bad debts through the establishment of an allowance account at the time information becomes available which would indicate the inability to collect the particular receivable. Management has determined that all amounts are collectible at December 31, 2021 and 2020.

2. Ad Valorem Taxes

The 1974 Louisiana Constitution (Article 7 Section 18) provided that land and improvements for residential purposes be assessed at 10% of fair market value; other property and electric cooperative properties, excluding land, are to be assessed at 15%; and public service properties, excluding land, are to be assessed at 25% of fair market value. Fair market value is determined by the elected assessor of the parish on all property subject to taxation except public service properties, which are valued by the Louisiana Tax Commission (LRS 47:1957). The correctness of assessments by the assessor is subject to review and certification by the Louisiana Tax Commission. The assessor is required to reappraise all property subject to taxation at intervals of not more than four years.

2. Ad Valorem Taxes (continued)

On November 13, 2021, a 10.6 mill ad valorem tax renewal which expires in 2031 was passed by the citizens of the City of Baton Rouge and the City of Baker.

The 2021 property tax calendar is as follows:

Levy date: September 21, 2021
Millage rates adopted: September 21, 2021
Tax bills mailed: November 24, 2021
Due date: December 31, 2021
Lien date: January 1, 2022

State law requires the sheriff of each parish to collect property taxes in the calendar year in which the assessment is made. Property taxes become delinquent January 1 of the following year. If taxes are not paid by the due date, taxes bear interest at the rate of 1.25% per month until the taxes are paid. After notice is given to the delinquent taxpayers, the sheriff is required by the Constitution of the State of Louisiana to sell the least quantity of property necessary to settle the taxes and interest owed.

Property taxes are considered measurable in the calendar year of the tax levy. Accordingly, the entire tax roll less an estimate for uncollectible taxes is recorded as taxes receivable in the current calendar year. Uncollectible taxes are those taxes which based on past experience will not be collected in the subsequent year and are primarily due to subsequent adjustments to the tax roll.

Property taxes are recognized in the year of the levy net of uncollectible amounts.

Ad valorem tax receivable is recorded net of estimated uncollectible amounts and collection fees. The allowance for uncollectible accounts was \$182,314 and \$203,736 at December 31, 2021 and 2020, respectively. Collection fees were \$859,070 and \$916,811 for 2021 and 2020, respectively.

The Louisiana Industrial Ad Valorem Tax Exemption program (Louisiana Administrative Code, Title 13, Chapter 5) is a state incentive program which abates, up to ten years, a percentage of local ad valorem taxes on a manufacturer's new investment and annual capitalized additions related to the manufacturing site. Applications to exempt qualified property for five years are approved by the Board of Commerce and Industry. The exemption may be renewed for an additional five years.

The System is subject to certain property tax abatements granted by the Louisiana State Board of Commerce and Industry (the "State Board"), a state entity governed by board members representing major economic groups and gubernatorial appointees. Abatements to which the government may be subject include those issued for property taxes under the Industrial Tax Exemption Program ("ITEP") and the Restoration Tax Abatement Program ("RTAP"). For the years ending December 31, 2021 and 2020, CATS participated in the ITEP and RTAP.

2. Ad Valorem Taxes (continued)

Under the ITEP, as authorized by Article 7, Section 21(F) of the Louisiana Constitution and Executive Order Number JBE 2016-73, companies that qualify as manufacturers can apply to the State Board for a property tax exemption on all new property, as defined, used in the manufacturing process. Under the ITEP, companies are required to promise to expand or build manufacturing facilities in Louisiana, with a minimum investment of \$5 million. The exemptions are granted for a 5-year term and are renewable for an additional 5-year term upon approval by the State Board. In the case of the local government, these abatements have resulted in reductions of property taxes, which the tax assessor administers as a temporary reduction in the assessed value of the property involved. The abatement agreements stipulate a percentage reduction of property taxes, which can be as much as 100 percent.

Taxes abated under ITEP for the years ended December 31, 2021 and 2020 were approximately \$164,000 and \$205,000, respectively. There were no significant abatements under the RTAP program for the years ended December 31, 2021 and 2020.

3. Cash, Cash Equivalents, and Investments

At December 31, 2021 and 2020, the System's cash bank balances consist of deposits in financial institutions as follows:

	Proprietary		Fiduciary		
		Enterprise	Pension		
		Fund	Trust Fund		 Total
December 31, 2021					
Cash on hand in banks	\$	6,541,651	\$	-	\$ 6,541,651
Money market accounts				1,311,187	 1,311,187
Total cash and cash equivalents	\$	6,541,651	\$	1,311,187	\$ 7,852,838
December 31, 2020					
Cash on hand and in banks	\$	10,356,395	\$	-	\$ 10,356,395
Money market accounts				650,917	 650,917
Total cash and cash equivalents	\$	10,356,395	\$	650,917	\$ 11,007,312

Deposits in financial institutions can be exposed to custodial credit risk. Custodial credit risk for deposits is the risk that in the event of financial institution failure, the System's deposits may not be returned. To guard against this risk, under state law, deposits must be secured by federal deposit insurance or the pledge of securities owned by the fiscal agent bank. The market value of the pledged securities plus the federal deposit insurance must at all times equal or exceed the amount on deposit with the fiscal agent. The System had no custodial credit risk as of December 31, 2021 or 2020.

Securities that may be pledged as collateral consist of obligations of the U.S. Government and its agencies, obligations of the State of Louisiana and its municipalities and school districts.

The System is authorized by LRS 39:1211-1245 and 33:2955 to invest temporarily idle monies in various risk-averse instruments including U.S. Government direct and agency obligations, certificates of deposit of qualified financial institutions, certain debt mutual funds, the Louisiana Asset Management Pool (LAMP) and other investments. The proprietary fund of the System had no investments as of December 31, 2021 and 2020.

3. Cash, Cash Equivalents, and Investments (continued)

Investments held by the Pension Trust Fund are invested in marketable equity, fixed income and/or real estate securities in accordance with Pension Board's policy and state law.

Investments

As of December 31, 2021 and 2020, assets classified as investments existed only in the Pension Trust Fund (the Trust). As of December 31, 2021 and 2020, the maturities of the Pension Trust Fund's investments in debt securities were as follows:

	Investment Maturities (in Years)					
	Fair	Less			More	
	Value	than 1	1 - 5	6 - 10	than 10	
December 31, 2021						
U.S. treasury and agency bonds	\$1,232,967	\$131,269	\$ 810,728	\$ 290,970	\$ -	
Corporate bonds	780,882		377,580	403,302		
Total	\$ 2,013,849	\$131,269	\$1,188,308	\$ 694,272	\$ -	
			Investment Matur	rities (in Years)		
	Fair	Less			More	
	Value	than 1	1 - 5	6 - 10	than 10	
December 31, 2020						
U.S. treasury and agency bonds	\$ 539,037	\$ 87,946	\$ 376,327	\$ 74,764	\$ -	
Corporate bonds	391,621		204,813	186,808		

Interest Rate Risk. In accordance with its investment policy, the Pension Trust Fund manages its exposure to declines in fair value by limiting the weighted average maturity of its investment portfolio to less than ten years with a maximum maturity of 30 years for any single security.

Credit Risk. The investment policy of the Pension Trust Fund limits investments in commercial paper and corporate bonds to ratings of A-1 and BBB or higher as rated by the nationally recognized statistical rating organizations (NRSROs). As of December 31, 2021 and 2020, the Pension Trust Fund held no commercial paper investments. The Pension Trust Fund's investments in domestic corporate bonds as of December 31, 2021 and 2020 varied between ratings of A and AAA, consistent with the investment policy. The Pension Trust Fund's investments in U.S. Agencies all carry the explicit guarantee of the U.S. government.

Concentration of Credit Risk. The Pension Trust Fund's investment policy does not allow for an investment in any one issuer that is in excess of 15% of the fund's total investments, and no more than 30% of total investments in any one industry. There are no investments in any one issuer that represent 5% or more of total investments.

3. Cash, Cash Equivalents, and Investments (continued)

Investments (continued)

Custodial Credit Risk - Investments. For an investment, this is the risk that, in the event of the failure of the counterparty, the Pension Trust Fund will not be able to recover the value of its investments or collateral securities that are in the possession of an outside party. Investments are exposed to custodial credit risk if the securities are uninsured and unregistered and are either held by the counterparty, or by the counterparty's trust department or agent, but not in the Pension Trust Fund's name. At December 31, 2021 and 2020, all of the Pension Trust Fund's investments were held by an agent in the name of the Pension Trust Fund.

Fair Value of Investments

The System's investments measured and reported at fair value are classified according to the following hierarchy:

- Level 1 Investments reflect prices quoted in active markets.
- Level 2 Investments reflect prices that are based on a similar observable asset either directly or indirectly, which may include inputs in markets that are not considered to be active.
- Level 3 Investments reflect prices based upon unobservable sources.

The categorization of investments within the hierarchy is based upon the pricing transparency of the instrument and should not be perceived as the particular investment's risk. The following table sets forth by level, within the fair value hierarchy, the System's assets at fair value as of December 31, 2021:

		Fair Value Measurements Using:					
		Quoted Prices					
		In Active					
		Markets for	Sign	ificant	Sig	gnificant	
		Identical	O	ther	Unc	bservable	
	December 31,	Assets	In	puts		Inputs	
	2021	(Level 1)	(Le	vel 2)	(I	(Level 3)	
Investments by fair value level							
Debt securities							
U.S. Treasury and agency bonds	\$ 1,232,967	\$ 1,232,967	\$	-	\$	-	
Corporate bonds	780,882	780,882		-		-	
Equity securities							
Corporate stocks	17,125,476	17,125,476		-		-	
Alternative investments							
Annuities	988,635			-		988,635	
Total investments by fair							
value level	20,127,960	\$ 19,139,325	\$		\$	988,635	
Investments measured at NAV:							
Corporate equity mutual fund							
Total investments at fair value	\$20,127,960						

3. Cash, Cash Equivalents, and Investments (continued)

The following table sets forth by level, within the fair value hierarchy, the System's assets at fair value as of December 31, 2020:

			Fair Value Measurements Using:					
			Quo	oted Prices				
			I	n Active				
			M	arkets for	Sign	ificant	Sign	ificant
			I	dentical	O	ther	Unob	servable
	Dec	cember 31,		Assets	In	puts	In	puts
		2020	(Level 1)	(Le	vel 2)	(Level 3)	
Investments by fair value level								
Debt securities								
U.S. Treasury and agency bonds	\$	539,037	\$	539,037	\$	-	\$	-
Corporate bonds		391,621		391,621		-		-
Equity securities								
Corporate stocks	1	3,693,515	1	3,693,515		-		-
Alternative investments								
Annuities		1,084,023					1,08	34,023
Total investments by fair								
value level	1	5,708,196	\$ 1	4,624,173	\$		\$1,08	34,023
Investments measured at NAV:								
Corporate equity mutual fund		2,019,291						
Total investment of friends	ф 1	7 707 407						
Total investments at fair value	\$ 1	7,727,487						

The redemption terms for investments measured at net asset value (NAV) per share as of December 31, 2020 are as follows:

Redemption frequency
 Redemption notice period
 Daily
 2 – 15 Days

4. <u>Due from Other Governments and Accounts Receivable</u>

Amounts due from other governments were \$2,393,417 and \$99,865 at December 31, 2021 and 2020, respectively. These amounts represent balances due from the Federal Transit Administration.

Accounts receivable primarily represent balances due from advertising. The balances were \$236,995 and \$316,182 at December 31, 2021 and 2020.

5. Capital Assets

A summary of changes in capital assets follows:

December 31, 2021							
Е	Beginning of			Ι	Deletions/		End of
	Year		Additions		Transfers		Year
\$	124,831	\$	235,000	\$	(124,831)	\$	235,000
	40,235,479		3,527,499		-	4	13,762,978
	(20,792,476)		(3,128,340)		-	(2	23,920,816)
\$	19,567,834	\$	634,159	\$	(124,831)	\$ 2	20,077,162
December 31, 2020							
E	Beginning of			Deletions/		End of	
	Year	1	Additions	,	Transfers		Year
\$	534,630	\$	124,831	\$	(534,630)	\$	124,831
	39,275,780		959,699		-	4	10,235,479
	(17,682,771)		(3,109,705)		-	(2	20,792,476)
\$	22,127,639	\$	(2,025,175)	\$	(534,630)	\$ 1	9,567,834
	\$ 	\$ 124,831 40,235,479 (20,792,476) \$ 19,567,834 Beginning of Year \$ 534,630 39,275,780 (17,682,771)	Year \$ 124,831 \$ 40,235,479 (20,792,476) \$ 19,567,834 \$ Beginning of Year \$ 534,630 \$ 39,275,780 (17,682,771)	Beginning of Year Additions \$ 124,831 \$ 235,000 40,235,479 3,527,499 (20,792,476) (3,128,340) \$ 19,567,834 \$ 634,159 December : Beginning of Year Additions \$ 534,630 \$ 124,831 39,275,780 959,699 (17,682,771) (3,109,705)	Beginning of Year Additions Image: Additions of Year Additions \$ 124,831 \$ 235,000 \$ 40,235,479 3,527,499 (3,128,340) \$ 19,567,834 \$ 634,159 \$ December 31, 2 Beginning of Year Additions Image: Additions of Year \$ 534,630 \$ 124,831 \$ 39,275,780 959,699 (17,682,771) (3,109,705)	Beginning of Year Additions Deletions/ Transfers \$ 124,831 \$ 235,000 \$ (124,831) 40,235,479 3,527,499 - (20,792,476) (3,128,340) - \$ 19,567,834 \$ 634,159 \$ (124,831) Beginning of Year Additions Transfers \$ 534,630 \$ 124,831 \$ (534,630) 39,275,780 959,699 - (17,682,771) (3,109,705) -	Beginning of Year Additions Deletions/ Transfers \$ 124,831 \$ 235,000 \$ (124,831) \$ 40,235,479 3,527,499 - 4 (20,792,476) (3,128,340) - (2 \$ 19,567,834 \$ 634,159 \$ (124,831) \$ 2 December 31, 2020 Beginning of Year Additions Transfers \$ 534,630 \$ 124,831 \$ (534,630) \$ 39,275,780 959,699 - 4 (17,682,771) (3,109,705) - (2

Depreciation expense for the years ended December 31, 2021 and 2020, totaled \$3,128,340 and \$3,109,705, respectively. The City-Parish owns the terminal, administrative office building, and related land which are used by the System for its operations. The City-Parish provides these facilities and land to the System at no charge through an operating agreement.

6. Accounts Payable and Accrued Expenses

The accounts payable and accrued expenses at December 31, 2021 and 2020, were as follows:

	 2021	 2020
Vendors	\$ 2,255,179	\$ 2,428,819
Accrued salaries and benefits	 889,611	 470,235
Total	\$ 3,144,790	\$ 2,899,054

7. Pension Plan

Plan Description

The Capital Area Transit System Employees' Pension Trust Fund is a single-employer defined benefit pension plan that provides pensions for all employees covered by the Collective Bargaining Agreement.

Membership - Any individual employed by Capital Area Transit System (CATS), for whom contributions to the Plan are required to be made in accordance with the terms of the Collective Bargaining Agreement, and other clerical and administrative employees of CATS who agree to make the required contributions to the Plan effective February 1, 1973, or within ninety days of the commencement of their employment with CATS, if later; or any employee of the Union.

As of December 31, 2021 and 2020, pension plan membership consisted of the following:

	2021	2020
Inactive plan members or beneficiaries		
currently receiving benefits	81	78
Inactive plan members entitled to but		
not yet receiving benefits	151	148
Active plan members	157	193
Total	389	419

Benefits Provided - A participating employee is eligible to receive a normal retirement benefit on the first of the month after which he has attained age sixty-two and completed ten years of service. On January 1, 2019, the Plan was amended to change the normal retirement eligibility criteria to the first of the month after which the employee has attained age sixty-two and completed seven years of service. The monthly retirement benefit payable to an employee is equal to 1.2% of the member's average final compensation for each year of creditable service through January 31, 1991; and 1.4% of the member's average final compensation for each year of creditable service thereafter. The annual retirement benefit may not exceed the lesser of \$75,000 or 100% of the average final compensation.

A participating employee is eligible to receive an early retirement benefit on the first of the month after which he has attained age fifty-five and completed fifteen years of service, five of which are completed after February 1, 1973. The monthly early retirement benefit payable to an employee is 1.2% of the member's average final compensation for each year of creditable service through January 31, 1991; and 1.4% of the member's average final compensation for each year of creditable service thereafter, reduced by one-half of one percent for each calendar month by which the early retirement date precedes the normal retirement date.

In the event an employee's employment is terminated for any reason other than retirement, he is entitled to a refund of his employee contributions plus interest at two percent per annum. Once an employee who was hired on or after October 24, 2001 terminates and withdraws his employee contributions, he forfeits any right to the accrued benefit derived from employer contributions.

7. **Pension Plan** (continued)

Plan Description (continued)

The normal form of benefit is a Three Year Certain and Continuous annuity. In the event a retiree dies before receiving thirty-six monthly payments from the Fund, the beneficiary will be entitled to the balance of the thirty-six payments. In lieu of receiving the normal form of benefit, a married employee is given the opportunity to elect or to decline to have his benefit paid in the form of a Joint and Survivor annuity. In no event, under this form of benefit, will the annuity payable to the survivor be less than one-half of, or greater than the amount of the annuity payable during the joint lives of the employee and his spouse. Such Joint and Survivor annuity must be the actuarial equivalent of a Three Year Certain and Continuous annuity payable to the employee. Unless a married employee elects otherwise in writing, their normal or early retirement benefit will be paid in the form of a Joint and 50% Survivor annuity.

A participating employee who becomes totally and permanently disabled after the completion of ten years of service, as determined and reported by the Board of Trustees, is entitled to a monthly disability benefit. The monthly disability pension payable to an employee is his accrued benefit. The benefit is payable no earlier than the first day of the sixth month following the month in which total and permanent disability began and will continue during total disability for life.

In the event of the death of an active employee prior to retirement eligibility, his surviving spouse is due a monthly benefit equal to 50% of the employee's vested accrued benefit as of the date of death. If there is no surviving spouse, the benefit will be payable to the surviving dependent children under the age of eighteen, or age twenty-two if the child is a full-time student of an accredited college, university, or vocational-technical institution.

If an employee dies, having elected the Joint and Survivor benefit, while eligible to retire but not yet actually retired, then the surviving spouse will receive a benefit in accordance with the option in effect as of the date of death.

In the event that a member dies and has no surviving spouse or child eligible for monthly benefits, a refund of employee contributions plus interest at two percent per annum will be due to their estate or named beneficiary.

Contributions - According to the Plan Document, all contributions required to fund the Plan, on a sound actuarial basis, will be made by the Employer and each Participating Employee as determined under the Collective Bargaining Agreement. All benefits will be provided from the Plan, and will be attributable to employer and employee contributions. Contributions are expressed as a percentage of covered payroll. The contribution rates in effect for the year ended December 31, 2021 and 2020 were 8% for the System and 8% for covered employees, respectively. The employer contributions for the years ended December 31, 2021, 2020 and 2019 were \$725,960, \$726,785, and \$719,883, respectively.

7. Pension Plan (continued)

Deferred Retirement Option Program

In lieu of terminating employment and accepting a retirement allowance, any participant of this plan who has been eligible for retirement, including early retirement, for at least one year, may elect to participate in the Deferred Retirement Option Plan (DROP). The election to participate in the DROP may be made only once, for a period not to exceed three years. Upon commencement of participation in the plan, membership in the Plan continues and the member's status changes to inactive. During participation in the DROP, neither employer nor employee contributions are payable. The monthly retirement benefits that would have been payable, had the person elected to cease employment and receive a service retirement allowance, are paid into the DROP account. This fund does not earn interest while a person is participating in the DROP. In addition, no cost of living increases are payable to participants until employment which made them eligible to become members of the Plan has been terminated for at least one full year.

Upon termination of employment prior to or at the end of the specified period of participation, a participant in the plan may receive, at his option, a lump sum from the account equal to the payments into the account or systematic disbursements from his account in any manner approved by the Board of Trustees. The monthly benefits that were being paid into the DROP account will begin to be paid to the retiree. If a participant dies during participation in the plan, a lump sum equal to his account balance in the DROP account is paid to his named beneficiary or, if none, to his estate. If employment is not terminated at the end of the period specified for participation, payments into the DROP account cease and the person resumes active contributing membership in the plan. All amounts which remain credited to the individual's subaccount after termination of participation in the DROP will be credited with interest at the end of each plan year at a rate equal to the realized return of the retirement plan's trust portfolio for that plan year as certified by the retirement plan actuary in his actuarial report, less an amount to be calculated at the same rate of payment that applies to the management of the fund's investment portfolio.

Upon termination of employment, the monthly benefits which were being paid into the participant's subaccount begin to be paid to the retiree and he shall receive a supplemental benefit based on his additional service rendered since termination of participation in the DROP. The supplemental benefit shall be calculated based only on the years of additional service since DROP participation and a final average compensation calculated by joining the service rendered immediately prior to participating in the DROP with that after DROP participation to find the highest five consecutive years of compensation.

In no event shall the supplemental benefit exceed an amount which, when combined with the original benefit, equals 100% of the average compensation figure used to calculate the supplemental benefit.

The System has no participants in DROP as of December 31, 2021 and 2020.

7. Pension Plan (continued)

Investments

Investment Policy - The Plan's policy in regard to the allocation of invested assets is established and may be amended by the Plan's Board by a majority vote of its members. It is the policy of the Plan's Board to pursue an investment strategy that reduces risk through the prudent diversification of the portfolio across a broad selection of distinct asset classes. The Plan's investment policy discourages the use of cash equivalents, except for liquidity purposes, and aims to refrain from dramatically shifting asset class allocations over short time spans. The following was the Board's adopted asset allocation policy as of December 31, 2021 and 2020:

December 31, 2021	
Asset Class	Target Allocation
Cash and Cash Equivalents	5%
U.S. Core Fixed Income	28%
U.S. High Yield Fixed Income	2%
U.S. Large Cap Equities	36%
U.S. Small/Mid Cap Equities	10%
International Developed Equities	15%
Diversified Hedge Funds	4%
Total	100%
December 31, 2020	
Asset Class	Target Allocation
Domestic Large Cap Growth Equity	15%
Domestic Large Cap Value Equity	15%
Domestic Small to Mid Cap Growth Equity	8%
International Equity	15%
Domestic Investment Grade Fixed Income	25%
Convertible Bonds	10%
Cash and Cash Equivalents	10%
Real estate investment trusts	2%
Total	100%

Rate of Return - For the year ended December 31, 2021 and 2020, the annual money-weighted rate of return on pension plan investments, net of pension plan investment expense, was 13.4% and 12.5% respectively. The money-weighted rate of return expresses investment performance, net of investment expense, adjusted for the changing amounts actually invested.

7. Pension Plan (continued)

Net Pension Asset and Pension Expense

The components of the Net Pension Asset of the Plan as of December 31, 2021 and 2020, are as follows:

		2021		2020
Total pension liability	\$ ((17,009,221)	\$	(14,266,902)
Plan fiduciary net position		21,445,870		18,436,778
Net pension asset	\$	4,436,649	\$	4,169,876
Plan fiduciary net position as a total				
percentage of the total pension liability		-126.08%		-129.23%
1 01 0001 10000 1 D	/•	× .	c	.1 0

For the years ended December 31, 2021 and 2020, the Pension (income) expense for the System is \$427,833 and (\$259,764), respectively. The following table presents the changes in net pension liability measured as of the years ended December 31st:

	2021		2020
Total pension liability:			
Service Cost	\$	830,888	\$ 763,995
Interest		845,889	788,722
Changes in benefit terms		424,629	-
Differences between expected and actual experience		116,793	(459,611)
Changes in assumptions		1,308,427	641,972
Benefit payments		(443,239)	(569,144)
Refunds of member contributions		(347,071)	(209,670)
Other		6,003	 (51,749)
Net change in total pension liability		2,742,319	904,515
Total pension liability - beginning		14,266,902	 13,362,387
Total pension liability - ending	\$	17,009,221	\$ 14,266,902
Plan fiduciary net position:			
Contributions - employer	\$	600,797	\$ 639,979
Contributions - employee		695,418	726,785
Net investment income		2,671,290	2,143,824
Benefit payments		(443,239)	(569,144)
Refunds of member contributions		(347,071)	(209,670)
Administrative expenses		(174,106)	(141,898)
Other		6,003	 (51,749)
Net change in fiduciary net position		3,009,092	2,538,127
Plan fiduciary net position - beginning		18,436,778	 15,898,651
Plan fiduciary net position - ending	\$	21,445,870	\$ 18,436,778
Net pension asset	\$	4,436,649	\$ 4,169,876

7. Pension Plan (continued)

Actuarial Methods and Assumptions

The Total Pension Liability is based on the Individual Entry Age Normal actuarial cost method as described in Statement No. 67 of the Governmental Accounting Standards Board (GASB). Calculations made as of December 31, 2021 and 2020 were based on December 31, 2021 and 2020 data, respectfully. The 2021 actuarial assumptions utilized are based on the assumptions used in the December 31, 2021 actuarial funding valuation which were based on the results of an actuarial experience study performed in 2020, unless otherwise specified. The 2020 year actuarial assumptions utilized were based on the assumptions used in the December 31, 2020 actuarial funding valuation which (with the exception of mortality) were based on the results of an actuarial experience study covering the period January 1, 2015 through December 31, 2019, unless otherwise specified.

The total pension liability was determined by an actuarial valuation as of December 31, 2021 and 2020, using the following actuarial assumptions, applied to all periods included in the measurement:

	Decembe	er 31, 2021	December 31, 2020			
Actuarial cost method	The Individual I	Entry Age Normal	The Individual Entry Age Normal			
Asset valuation method	been set equa	alue of assets has all to the market the assets	The actuarial value of assets hat been set equal to the market value of the assets			
Inflation	2.1	10%	2.10%			
Projected salary increases, including inflation and merit increases	Years of Service 1 - 2	Salary Growth Rate 14.50%	Years of Service 1 - 2	Salary Growth Rate 14.50%		
	3 - 10 11 and over	5.75% 4.25%	3 - 10 11 and over	5.75% 4.25%		
Investment rate of return (discount rate)	5.10% net of pension plan investment expense, including inflation		investment expense, including investment expense, in			pense, including

Mortality Rates - In the case of mortality, since the System's size is so small, no credible experience could be established for mortality. For the years ended December 31, 2021 and 2020, in the absence of such experience, mortality rates for active employees were based on the Pub-2010 Public Retirement Plans Mortality Table for General Healthy Retirees multiplied by 115% for males and females, each with full generational projection using the appropriate MP2020 scale for active members and disabled annuitants.

7. Pension Plan (continued)

Actuarial Methods and Assumptions (continued)

In order to determine future expected returns, standard deviation of returns, and correlations between asset classes, forecast information from the Plan's investment consultant and other national investment consultants were gathered. From these forecasts, an average estimated real rate of return for key asset classes was compiled along with average expected standard deviations and correlations. The target asset allocations of the Plan's investment consultant were combined with the consultant average expected returns, standard deviations, and correlations in order to produce an expected geometric rate of return for the portfolio over a long-term period (i.e., 30 years). For the 2021 valuation, it was determined that a reasonable range for the assumed rate of return was 5.07% to 6.12%, with a net portfolio adjusted nominal expected rate of return of 5.61%. For the 2020 valuation, it was determined that a reasonable range for the assumed rate of return was 5.56% to 6.93% with a net portfolio adjusted nominal expected rate of return of 6.23%. For the 2021 and 2020 valuations, the Board elected to use the rate of 5.10% and 5.75%, respectively, which lies within the reasonable range. The average assumed long-term inflation rate was 2.10% for the 2021 and 2020 valuations. This was added to the real rates of return to determine expected long-term nominal rates of return for each asset class.

Best estimates of arithmetic real rates of return for each major asset class included in the Plan's target asset allocation as of December 31, 2021 and 2020 are summarized in the following tables:

December 31, 2021					
	Long-Term Expected				
Asset Class	Real Rate of Return				
Cash and Cash Equivalents	-0.22%				
U.S. Core Fixed Income	0.97%				
U.S. High Yield Fixed Income	3.20%				
U.S. Large Cap Equities	5.78%				
U.S. Small/Mid Cap Equities	6.13%				
International Developed Equities	6.44%				
Diversified Hedge Funds	2.63%				
December 31, 2020					
	Long-Term Expected				
Asset Class	Real Rate of Return				
Cash and Cash Equivalents	-0.27%				
U.S. Core Fixed Income	0.97%				
U.S. Investment Grade Corporate Fixed Income	1.57%				
U.S. Large Cap Equities	5.78%				
U.S. Small/Mid Cap Equities	6.13%				
International Developed Equities	6.44%				
Real Estate Investment Trusts	8.64%				

7. Pension Plan (continued)

Actuarial Methods and Assumptions (continued)

Discount Rate - The discount rate used to measure the total pension liability was 5.10% and 5.75% at December 31, 2021 and 2020, respectively. The projection of cash flows used to determine the discount rate assumed that plan member contributions will be made at the current contribution rate and that CATS contributions will be made at rates equal to the difference between actuarially determined contribution rates and the member rate. Based on those assumptions, the pension plan's fiduciary net position was projected to be available to make all projected future benefit payments of current plan members. Therefore, the long-term expected rate of return on pension plan investments was applied to all periods of projected benefit payments to determine the total pension liability.

Sensitivity to Changes in the Discount Rate – The following presents the Net Pension Liability (Asset) of CATS calculated using the discount rate as of December 31, 2021 and 2020, as well as what the System's Net Pension Liability (Asset) would be if it were calculated using a discount rate that one percentage point lower or one percentage point higher than the year-end rate (assuming all other assumptions remain unchanged):

December 31, 2021											
	Current										
1% Decrease	1% Decrease Discount							1% Decrease Discount			
4.10%	Rate 5.10%	6.10%									
\$ 2,076,788	\$ 4,436,649	\$ 6,386,400									
December 31, 20)20										
	Current										
1% Decrease	Discount	1% Increase									
4.75%	Rate 5.75%	6.75%									
		\$ 5,729,240									
	1% Decrease 4.10% \$ 2,076,788 December 31, 20 1% Decrease 4.75%	1% Decrease Discount 4.10% Rate 5.10% \$ 2,076,788 \$ 4,436,649 December 31, 2020 Current 1% Decrease Discount									

Expected Remaining Service Lives – The effects of certain other changes in the Net Pension Liability are required to be included in pension expense over the current and future periods. The effects of the Total Pension Liability of (1) changes of economic and demographic assumptions or of other inputs and (2) differences between expected and actual experience are required to be included in pension expense in a systematic and rational manner over a closed period equal to the average of the expected remaining service lives of all employees that are provided with benefits through the pension plan (active and inactive employees), determined as of the beginning of the measurement period. The effect on the Net Pension Liability of differences between the projected earnings on pension plan investments and actual experience with regard to those earnings is required to be included in pension expense in a systematic and rational manner over a closed period of five years, beginning with the current period.

7. Pension Plan (continued)

Actuarial Methods and Assumptions (continued)

The Expected Remaining Service Lives (ERSL) for the current year are:

Beginning of Year	ERSL (in Years)
2021	3
2020	3

Pension Expense and Deferred Outflows of Resources and Deferred Inflows of Resources Related to Pensions

The System reported deferred outflows of resources and deferred inflows of resources related to pensions from the following sources at December 31, 2021 and 2020:

	2021	2020
Deferred outflows of resources		
Difference between expected and actual experience	\$ 77,862	\$ 89,496
Changes in assumptions	1,086,275	586,934
Difference between projected and actual earnings		
Total	\$ 1,164,137	\$ 676,430
Deferred inflows of resources Difference between expected and actual experience Changes in assumptions Difference between projected and actual earnings Total	\$ (153,204) - (2,594,193) \$ (2,747,397)	\$ (306,407) - (1,944,481) \$ (2,250,888)

Amounts reported as deferred outflows of resources and deferred inflows of resources related to pensions will be recognized in pension expense as follows:

Total	\$ (1,583,260)
2025	(320,320)
2024	(564,015)
2023	(539,289)
2022	\$ (159,636)

8. Deferred Compensation Plan

The System offers its employees participation in the Louisiana Public Employees' Deferred Compensation Plan (Compensation Plan), created by Louisiana Revised Statutes and in accordance with Section 457 of the Internal Revenue Code. The Compensation Plan is available to all full-time employees and permits them to defer a portion of their salary until future years. The assets of the Compensation Plan are held in trust for the exclusive benefit of the participants and their beneficiaries. The custodian thereof for the exclusive benefit of the participants, holds the custodial account for the beneficiaries of this plan, and the assets may not be diverted to any other use. The administrators are agents of the employer for purposes of providing direction to the custodian of the custodial account from time to time for the investment of the funds held in the account, transfer of assets to or from the account, and all other matters. The System contributions are based on 8% of eligible wages. For the years ended December 31, 2021 and 2020, the contributions to the plan were \$59,653 and \$49,847, respectively.

9. Commitments and Contingencies

Grant Commitments

For the year ended December 31, 2021, grant agreements under which the System received federal financial assistance required the System to match 15% to 25% of dollars received. For the year ended December 31, 2020, the nature of the federal financial assistance received by the System did not require similar matching requirements. In future years, the System will have to provide additional local funds to meet the matching requirements of grants which are expected to be similar in nature to those which existed as of December 31, 2021.

Lease Commitment

During 2019, the System terminated a month-to-month lease on office space and effective November 1, 2019 entered into a lease for new office space. The current lease is for approximately \$7,703 per month for 36 months.

Tire Purchase Contract

The System exercised the second one-year extension of its contract for the purchase of bus tires. The effective dates of the contract renewal are September 1, 2021 through August 31, 2022. The vendor has agreed to provide tires at a fixed cost per tire plus a rate per mile. The System estimates the costs to be \$200,000 over the term of the contract extension. Tire cost expense was approximately \$99,000 and \$97,500 for the years ended December 31, 2021 and 2020, respectively.

Grant Disallowances

The System participates in federally assisted grant programs. The programs are subject to compliance audits under the single audit approach. Such audits could lead to requests for reimbursement by the grantor agency for expenditures disallowed under terms of the grants.

10. Self-Insurance and Legal Claims

The System is exposed to various risks of loss related to torts; theft of damage to, and destruction of assets; errors and omissions injuries to employees; and natural disasters. The System manages the its workers comp and general liability portions of its exposure to losses through a self-insurance program.

At December 31, 2021 and 2020, accrued claims liabilities of \$3,300,815 and \$3,515,242, respectively, were included in the Proprietary Fund's statements of net position, as follows:

	2021	 2020
Current portion	\$ 889,303	\$ 906,118
Long-term portion	2,411,512	 2,609,124
Total	\$ 3,300,815	\$ 3,515,242

The accruals, which are based upon the advice of counsel, are, in the opinion of management, sufficient to provide for all probable claims liabilities that are able to be estimated at December 31, 2021 and 2020. In addition, the claims will not be paid until appropriated by the System.

Changes in claims liability during the years ended December 31, 2021 and 2020, were as follows:

	2021	2020
Beginning of year liability	\$ 3,515,242	\$ 3,436,991
Current year claims and changes		
in estimates	1,472,536	1,978,717
Claim payments	 (1,686,963)	(1,900,466)
End of year liability	\$ 3,300,815	\$ 3,515,242

Effective September 2020, the System purchased an insurance policy through September 2021 which covers auto physical damage up to \$2,500,000, subject to a \$50,000 deductible per vehicle per occurrence. The policy was subsequently renewed through January 2022.

11. Capital Lease Obligations

The System is the lessee of 10 transit buses under a lease agreement with a financial institution. This lease agreement qualifies as a capital lease for accounting purposes and, therefore, has been recorded at the present value of the minimum lease payments as of the inception date which was June 1, 2017. Lease terms include 14 semiannual payments of \$328,137 with interest at 2.31%. At December 31, 2021, book value of leased equipment, net of depreciation, was \$2,533,609.

Changes in the capital lease liability during the years ended December 31, 2021 and 2020, were as follows:

	2021	2020
Beginning of year liability	\$ 2,193,982	\$ 2,788,983
Lease proceeds	-	-
Principal payments	(608,884)	 (595,001)
End of year liability	\$ 1,585,098	\$ 2,193,982

11. Capital Lease Obligations (continued)

Minimum future lease payments under these capital leases as of December 31, 2021 are:

Year Ended							
December 31, 2021	Amount						
2022	\$	656,274					
2023		656,274					
2024		328,136					
Total minimum lease payments		1,640,684					
Less: amount representing interest		(55,586)					
Present value of minimum lease payments	\$	1,585,098					

12. Effect of Deferred Amounts on Net Position

The unrestricted net position amounts of \$18,738,926 and \$20,949,710 for the years ended December 31, 2021 and 2020, respectively, include the effects of deferring the recognition of pension expense from the differences between expected and actual experience, changes in assumptions and projected and actual earnings of the System's single employer defined benefit plan. The \$1,164,137 and \$676,430 balances of the deferred outflows of resources and the \$153,204 and \$306,407 balances of the deferred inflows of resources as of December 31, 2021 and 2020, respectively will be recognized as increases or decreases to pension expense over the remaining average service life of the participants in the pension plan for the differences in expected and actual experience and changes in assumptions. The \$2,594,193 and \$1,944,481 balances of the deferred inflows of resources as of December 31, 2021 and 2020, respectively will be recognized as increases or decreases to pension expense over the remaining five-year period applicable to the differences between project and actual earnings of the pension plan.

13. Concentrations

Substantially all non-management employees are covered under a collective bargaining agreement.

14. Current Accounting Standards Scheduled to be Implemented

GASB Statement 87, Leases: This standard will require all leases to be reported on the statement of net position under a single accounting model for both lessors and lessees. The statement will require the recognition of lease assets or liabilities for all leases including those previously reported as operating leases. All leases will be reported under this single accounting method and reported by lessees as an intangible right to use asset and by lessors as a receivable with both reporting a deferred inflow of resources. The standard is effective for annual reporting periods beginning after June 15, 2021. The System will include the requirements of this standard, as applicable, in its December 31, 2022 financial statements. All of the System's lease agreements will need to be evaluated to determine the impact of implementing this standard; however, the effect of this standard or its applicability to the System are unknown at this time.

15. Reissuance of Financial Statements

After the issuance of these financial statements, management became aware of an outstanding federal tax liability related to its December 31, 2017, reporting period. A liability was not recorded in the accounting records for this assessment. As such these financial statements are being restated to correct this error. The adjustment is included within Note 16, *Prior Year Restatement*, which was previously presented and now updated to reflect this change.

16. Prior Year Restatement

During 2021, the tax collector notified the System that it, in error, had received excess property tax revenues as part of the 2020 property tax assessment. As a result, the System owed approximately \$594,000 to the tax collector as a refund of the overpayments received. The accounts payable and accrued expenses, as well as, ad valorem taxes were adjusted to reflect this overpayment as of December 30, 2020 as follows:

Correction of an error as previously reported:

Total accounts payable and accrued expenses,				
December 31, 2020, as previously reported	\$	1,788,865		
Accrual of liability for refunds due tax collector		594,329		
Total accounts payable and accrued expenses,				
December 31, 2020, restated	\$	2,383,194		
T . 1 . 1 . 1				
Total ad valorem revenue, December 31, 2020,	ф	10.710.265		
as previously reported	\$	19,718,365		
Accrual of liability for refunds due tax collector		(594,329)		
Total ad valorem revenue, December 31, 2020, restated	\$	19,124,036		
		_		
			Cha	ange in Net
	N	let Position]	Position
Beginning of the year, December 31, 2020	\$	43,603,627	\$	10,137,727
Accrual of liability for refunds due tax collector		(594,329)		(594,329)
Beginning of the year, December 31, 2020, as restated	\$	43,009,298	\$	9,543,398

As discussed in Note 15, an unrecorded liability for amounts owed to the Internal Revenue Service was not recorded when the assessment was made in 2018, as such, the previously issued financial statements are being restated to reflect this change. The effects of this error correction are summarized below.

16. Prior Year Restatement (continued)

Effects of correction of an error after the issuance of the prior report and reconciliation to restated ending net position:

		2019		2020		2021
Beginning net position, as previously reported	\$	31,976,567	\$	33,465,900	\$	43,603,627
Accrual of liability for refunds due tax collector - 2020		-		-		(594,329)
Initial accrual of IRS liablility - 2018		(498,828)		(498,828)		(498,828)
Annual interest incurred - 2019		-		(9,917)		(9,917)
Annual interest incurred - 2020		-		-		(10,115)
Annual interest incurred - 2021						
Beginning net position, as restated	_\$	31,477,739	\$	32,957,155	\$	42,490,438
	ф	1 400 222	¢.	10 127 727	¢.	(014.060)
Income (loss) after capital contributions, as previously reported	\$	1,489,333	\$	10,137,727	\$	(814,868)
Accrual of liability for refunds due tax collector		-		(594,329)		-
Initial accrual of IRS liablility and annual interest incurred		(9,917)		(10,115)		(10,931)
Income (loss) after capital contributions, as restated	\$	1,479,416	\$	9,533,283	\$	(825,799)
Ending net position, as restated	\$	32,957,155	\$	42,490,438	\$	41,664,639

17. Related-Party Transactions

Plan investments include unites of funds managed by Raymond James. Raymond James is the custodian as defined by the Plan and, therefore, these transactions qualify as party-in-interest transactions.

18. Subsequent Event

The Plan was amended effective January 1, 2022 to change the normal retirement eligibility criteria to the first of the month after which the employee has attained age sixty-two and completed five years of service, or 30 years of service regardless of age.



SCHEDULE OF CHANGES IN TOTAL PENSION LIABILITY AND RELATED RATIOS

	2021	2020	2019	2018	2017		2016	2015
TOTAL PENSION LIABILITY				 			_	_
Service cost	\$ 830,888	\$ 763,995	\$ 709,832	\$ 705,207	\$	694,880	\$ 609,044	\$ 577,109
Interest	845,889	788,722	733,100	712,051		685,993	661,807	684,863
Changes in benefit terms	424,629	-	101,812	-		-	-	-
Differences between expected and actual experience	116,793	(459,611)	268,488	(215,003)		(177,108)	(141,782)	(332,043)
Changes of assumptions	1,308,427	641,972	476,858	-		-	-	414,840
Benefit payments	(443,239)	(569,144)	(576,499)	(615,135)		(534,895)	(545,869)	(507,571)
Refunds of member contributions	(347,071)	(209,670)	(254,732)	(237,181)		(174,467)	(375,062)	(348,156)
Other	6,003	(51,749)	(28,665)	-		-	9,620	1,348
Net change in total pension liability	\$ 2,742,319	\$ 904,515	\$ 1,430,194	\$ 349,939	\$	494,403	\$ 217,758	\$ 490,390
TOTAL PENSION LIABILITY - BEGINNING	14,266,902	13,362,387	11,932,193	 11,582,254		11,087,851	10,870,093	 10,379,703
TOTAL PENSION LIABILITY - ENDING (a)	\$ 17,009,221	\$ 14,266,902	\$ 13,362,387	\$ 11,932,193	\$	11,582,254	\$ 11,087,851	\$ 10,870,093
PLAN FIDUCIARY NET POSITION								
Contributions - member	\$ 600,797	\$ 639,979	\$ 636,414	\$ 604,736	\$	607,307	\$ 589,279	\$ 553,162
Contributions - employer	695,418	726,785	719,883	720,360		684,668	669,552	657,058
Net investment income (loss)	2,671,290	2,143,824	3,014,272	(803,684)		1,933,099	562,303	(238,834)
Benefit payments	(443,239)	(569,144)	(576,499)	(615,135)		(534,895)	(545,869)	(507,571)
Refunds of member contributions	(347,071)	(209,670)	(254,732)	(237,181)		(174,467)	(375,062)	(348,156)
Administrative expenses	(174,106)	(141,898)	(150,386)	(148,401)		(124,891)	(114,605)	(102,373)
Other	6,003	(51,749)	(28,665)	-		-	9,620	1,348
Net change in plan fiduciary net position	\$ 3,009,092	\$ 2,538,127	\$	\$ (479,305)	\$	2,390,821	\$ 795,218	\$ 14,634
PLAN FIDUCIARY NET POSITION - BEGINNING	18,436,778	15,898,651	12,538,364	13,017,669		10,626,848	9,831,630	9,816,996
PLAN FIDUCIARY NET POSITION - ENDING (b)	\$ 21,445,870	\$ 18,436,778	\$ 15,898,651	\$ 12,538,364	\$	13,017,669	\$ 10,626,848	\$ 9,831,630
NET PENSION (ASSET) LIABILITY - ENDING (a - b)	\$ (4,436,649)	\$ (4,169,876)	\$ (2,536,264)	\$ (606,171)	\$	(1,435,415)	\$ 461,003	\$ 1,038,463
PLAN FIDUCIARY NET POSITION AS A PERCENTAGE OF THE TOTAL PENSION LIABILITY (ASSET)	126.08%	129.23%	118.98%	105.08%		112.39%	95.84%	90.45%
or the remarkable and the second	120.0070	129.2370	110.5070	102.0070		112.3570	75.0170	30.1570
COVERED PAYROLL	\$ 9,084,813	\$ 8,998,538	\$ 9,004,500	\$ 8,558,350	\$	8,369,400	\$ 8,213,225	\$ 6,442,800
NET PENSION (ASSET) LIABILITY AS A PERCENTAGE OF COVERED PAYROLL	-48.84%	-46.34%	-28.17%	-7.08%		-17.15%	5.61%	16.12%

SCHEDULE OF CHANGES IN TOTAL PENSION LIABILITY AND RELATED RATIOS

Notes to Schedule:

Changes of assumptions:

Investment Rate Inflation

2015 - rate changed from 6.50% to 6.00%. 2017 - decrease from 3.00% to 2.50% 2019 - rate changed from 6.00% to 5.75%. 2019 - increase from 2.00% to 2.10%

2021 - rate changed from 5.75% to 5.10%.

Salary Increases

2015 - rate changed from flat 5.50% to scale based on years of service:

1 year of service - 17.00% 2 years of service - 10.00% 3 - 10 years of service - 5.25% 11 years and over - 3.75%

2020:

1 - 2 years of service - 14.50% 11 years and over - 4.25%

3 - 10 years of service - 5.75%

Mortality Table

2014 - For disabled annuitants RP-2000 Disabled Lives Mortality Table set back five years for males and three years for females.

2015 - For disabled annuitants RP-2000 Disabled Lives Mortality Table set back two years for males and one year for females.

2016 - For disabled annuitants RP-2000 Disabled Lives Mortality Table set back five years for males and three years for females.

2020 - Pub-2010 Public Retirement Plans for General Employees multiplied by 115% for males and females with full generational projection using the appropriate MP-2020 scale.

Schedule is intended to show information for 10 years. Additional years will be displayed as they become available.

SCHEDULE OF CONTRIBUTIONS


	 2021		2020		2019		2018		2017		2016		2015	2014	
Actuarily determined contribution Contributions in relation to the actuarilly	\$ (155,600)	\$	(13,627)	\$	191,669	\$	18,909	\$	240,490	\$	373,275	\$	330,993	\$	324,152
determined contribution	695,418		726,785		719,883		720,360		684,668		669,552		657,058		515,424
Contribution deficiency (excess)	\$ (851,018)	\$	(740,412)	\$	(528,214)	\$	(701,451)	\$	(444,178)	\$	(296,277)	\$	(326,065)	\$	(191,272)
Covered payroll	\$ 8,692,725	\$	9,084,813	\$	8,998,538	\$	9,004,500	\$	8,558,350	\$	8,369,400	\$	8,213,255	\$	6,442,800
Contributions as a percentage of covered payroll	8.00%		8.00%		8.00%		8.00%		8.00%		8.00%		8.00%		8.00%

Schedule is intended to show information for 10 years. Additional years will be displayed as they become available.

SCHEDULE OF INVESTMENT RETURNS

	2021	2020	2019	2018	2017	2016	2015	2014
Annual money-weighted rate of return								
(loss), net of investment expense	13.40%	12.49%	21.20%	-5.98%	16.35%	5.49%	-2.41%	5.67%

Schedule is intended to show information for 10 years. Additional years will be displayed as they become available.



ID 60022

Form F-10 Funds Expended & Funds Earned FY 2021

Directly Generated Funds - Passenger Fares (4110)	4111	4112	m t
Field	Passenger Paid	Organization Paid	Total
MB DO (DO = Directly Operated)	\$ 571,963	\$ 31,212	
DR PT (PT = Purchased Transportation - General)	38,371	e 21.212	38,371
Total Passenger Fares	\$ 610,334	\$ 31,212	\$ 641,546
			Funds Expended on
Directly Generated Funds (4100)	Funds Earned	Operations	Capital
Total Passenger Fares (4110)	\$ 641,546	\$ 641,546	\$ -
Park and Ride Parking Revenue (4120)	-	-	-
Non-Public Transportation Revenues (4130)	-	-	-
Auxiliary Transportation Funds (4140)			-
Advertising (4141)	565,288	565,288	-
Concessions (4142)	-	-	-
Other (4149)	-	-	-
Other Agency Revenues (4150)	311,533	311,533	-
Revenue Accrued Through a Purchased Transportation Agreement (4160)	-	-	-
Agreement With NTD Reporting Agency	-	-	-
Agreement With Non-NTD Reporting Agency	-	-	-
Subsidy from Other Sectors of Operations (4170)	-	-	-
Extraordinary and Special Items (4180)	-	-	-
Total Recoveries (4190)			-
Total Directly Generated Funds	\$ 1,518,367	\$ 1,518,367	\$ -
			Funds Expended on
Directly Generated Dedicated Funds (4200)	Funds Earned	Operations	Capital
Income Taxes (4210)	\$ -	\$ -	\$ -
Sales Taxes (4220)	-	-	-
Property Taxes (4230)	-	-	-
Fuel Taxes (4240)	-	-	-
Other Taxes (4250)	-	-	-
Bridge, Tunnel, and Highway Tolls (4260)	-	-	-
High Occupancy Tolls (4270)	-	-	-
Other Dedicated Funds (4290)	-	-	-
Other USDOT Grants	-	-	-
ARRA TIGGER (Greenhouse Gas and Energy Reduction) Fund	-	-	-
ARRA TIGGER Multimodal Discretionary Program	-	-	-
Extraordinary and Special Items	-	-	-
Other FTA Funds	-	-	-
Capital Assistance Spent on Operations (including maintenance) (Other FTA Funds)	-	-	-
Other Federal Funds	<u> </u>	s -	s -
Total for Federal Funding Sources	<u>\$</u> -	\$ -	3 -
		Funds Expended on	Funds Expended on
Local Government Funds (4300)	Funds Earned	Operations	Capital
General Revenues of the Local Government (4310)	\$ -	\$ -	\$ -
Income Taxes (4321)	-	-	-
Sales Taxes (4322)	-	-	-
Property Taxes (4323)	19,636,853	19,636,853	-
Fuel Taxes (4324)	-	-	-
Other Taxes (4325) (continued)	1,182,167	1,182,167	-

ID 60022

Form F-10 Funds Expended & Funds Earned FY 2021

Local Government Funds (4300)		Funds Earned	Funds Expended on Operations	Fur	nds Expended on Capital
Bridge, Tunnel, and Highway Tolls (4326)		-	-		
High Occupancy Tolls (4327)		_	_		_
Other Dedicated Funds (4329)		_	_		_
Extraordinary and Special Items (4330)		_	_		
Other Local Funds (4390)		_	_		_
Total Local Government Funds	<u> </u>	20,819,021	\$ 20,819,021	S	
Total Local Government Funus		20,019,021	5 20,019,021	J	
			Funds Expended on	Fur	•
State Government Funds (4400)		Funds Earned	Operations		Capital
General Revenues of the State Government (4410)					
State Transportation Funds (4420)	\$	550,000	\$ 550,000	\$	-
Extraordinary and Special Items (4430)		-	-		-
Total State Government Funds	\$	550,000	\$ 550,000	\$	
			Funds Expended on	Fur	•
Federal Funds (4500)		Funds Earned	Operations		Capital
FTA Metropolitan Planning (5303)					
FTA Urbanized Area Formula Program (5307)	\$	4,474,787	\$ 1,689,973	\$	2,784,814
Capital Assistance Spent on Operations (including maintenance expenses) (5307)		-	-		-
CRRSA Act Urbanized Area Program Funds (5307)		3,687,479	3,687,479		-
ARRA Urbanized Area Program Funds (5307)		-	-		-
ARRA Urbanized Area Program Funds (5307) Capital		-	-		-
CARES Act Urbanized Area Program Funds (§5307)		-	-		-
American Rescue Plan Act of 2021 Urbanized Area Program Funds (§5307)		-	-		-
FTA Clean Fuels Program (5308)		-	-		-
FTA Capital Investment Grants (5309)		-	-		-
ARRA Major Capital Investment (New Starts) Funds (5309)		-	-		-
ARRA Fixed Guideway Modernizations Funds (5309)		-	-		-
FTA Enhanced Mobility of Seniors and Individuals with Disabilities Formula Program (5310)		-	-		-
Capital Assistance Spent on Poerations (including maintenance expenses) (5310)		-	-		-
CRRSA Act Enhanced Mobility of Seniors and Individuals with Disabilities Prog. Funds (§5310)		-	-		-
FTA Formula Grants for Rural Areas (5311)		-	-		_
Capital Assistance Spent on Poerations (including maintenance expenses) (5311)		-	-		_
FTA ARRA Other than Urbanized Area Program Funds (5311)		-	-		-
FTA ARRA Capital Assistance Spent on Operations (including maintenance expenses)(5311)		-	-		_
FTA Tribal Transit Funds (5311)		_	_		_
FTA ARRA Tribal Transit Funds (5311)		_	_		_
CARES Act Rural Area Program Funds (§5311)		_	_		_
CARES Act Public Transportation on Indian Reservations Program Funds (§5311)		_	_		_
CRRSA Act Rural Area Program Funds (§5311)		_	_		_
CRRSA Act Public Transportation on Indian Reservations Program Funds (§5311)		_	_		_
American Rescue Plan Act of 2021 Rural Area Program Funds (§5311)		_	_		_
American Rescue Plan Act of 2021 Public Transportation on Indian Reservations Program Funds (§5311)		_			
FTA Job Access and Reverse Commute Formula Program (5316)		_	_		_
FTA New Freedom Program (5317)		-	-		-
Capital Assistance Spent on Poerations (including maintenance expenses) (5317)		-	-		-
		-	-		-
FTA State of Good Popular Program (5227)		-	-		-
FTA State of Good Repair Program (5337)		-	- (24.50)		-
FTA Bus and Bus Facilities (5339)		634,506	634,506		-
(continued)					

ID 60022

Form F-10 Funds Expended & Funds Earned FY 2021

Federal Funds (4500)	1	Funds Earned	Fu	unds Expended on Operations	Fui	nds Expended on Capital
Other USDOT Grants		-		-		-
ARRA TIGGER (Greenhouse Gas and Energy Reduction Funds		-		-		-
ARRA TIGGER Multimodal Discretionary Program		-		-		-
Extraordinary and Special Items		-		-		-
Other FTA		138,833		138,833		-
Capital Assistance Spent on Poerations (including maintenance expenses) (Other than FTA)		-		-		-
Other Federal Funds		-		-		-
Total For Federal Funding Sources	\$	8,935,605	\$	6,150,791	\$	2,784,814
Non-Added Revenues (4600)		unds Earned	Fu	unds Expended on Operations	Fur	nds Expended on Capital
Contributed Services (4610)	\$	-	\$	-	\$	-
Voluntary Non-Exchange Transactions (4620)		-		-		-
Sales and Disposal of Assets (4630)		-		-		-
Transportation Development Credits (4640)		-		-		
Total Non-Added Revenues	\$	-	\$	-	\$	
Sources of Funds - Funds Expended & Funds Earned (F-10) Summary		Funds Earned		unds Expended on Operations		nds Expended on Capital
Directly Generated Funds (4100)	\$	1,518,367	\$	1,518,367	\$	-
Directly Generated Dedicated Funds (4200)		-		-		-
Local Government Funds (4300)		20,819,021		20,819,021		-
State Government Funds (4400)		550,000		550,000		
Federal Funds (4500)		8,935,605		6,150,791		2,784,814
Non-Added Revenues (4600)						
Total		31,822,993	\$	29,038,179	\$	2,784,814

ID 60022

Form F-20 Uses of Capital FY 2021

	61	.00	6200	63	300	6400		6500		6600		6700		6800		6900	
			Passenger	Admin	istrative	Maintenance					Fa	re Collection	Co	mmunication	Oth	er Capital	
Mode	Guid	eway	Stations	Bui	lding	Building	Rev	enue Vehicles	Ser	vice Vehicles	1	Equipment		System	E	xpenses	Total
DR PT	\$	- \$	-	\$	-	\$ -	\$	-	\$	-	\$	-	\$	-	\$	-	\$ -
MB DO		-	-		-	-		3,014,000		124,831		1,904		261,933		-	3,402,668
Γotal	\$	- \$	-	\$	-	\$ -	\$	3,014,000	\$	124,831	\$	1,904	\$	261,933	\$	-	\$ 3,402,668
Expansion of Service																	
	61	00	6200	63	300	6400		6500		6600		6700		6800		6900	
			Passenger	Admin	istrative	Maintenance					Fa	re Collection	Co	mmunication	Oth	er Capital	
Mode	Guid	eway	Stations	Bui	lding	Building	Rev	enue Vehicles	Ser	vice Vehicles	1	Equipment		System	E	xpenses	Total
DR PT	\$	- \$	-	\$	-	\$ -	\$	-	\$	-	\$	-	\$	-	\$	-	\$ -
MB DO		-	235,000		-	-		-		-		-		-		-	235,000
Γotal	\$	- \$	235,000	\$	-	\$ -	\$	-	\$	-	\$	-	\$	-	\$	-	\$ 235,000
Total All Uses of Capital																	
•	61	00	6200	63	300	6400		6500		6600		6700		6800		6900	
			Passenger	Admin	istrative	Maintenance					Fa	re Collection	Co	mmunication	Oth	er Capital	
Mode	Guid	eway	Stations	Bui	lding	Building	Rev	enue Vehicles	Ser	vice Vehicles]	Equipment		System	Е	xpenses	Total
DR PT	\$	- 5	-	\$	-	\$ -	\$	-	\$	-	\$	-	\$	-	\$	-	\$ -
								2 01 4 000		124021		1.004		261.022			2 627 669
MB DO		-	235,000		-	-		3,014,000		124,831		1,904		261,933		-	3,637,668

Form F-30 - MB DO FY 2021

		FY2021									
	_	VO	VM	FM	GA						
		Vehicle Operations	Vehicle Maintenance	Facility Maintenance	General Administration	Total					
Labor (5010)		\$ -	\$ -	\$ -	\$ -	\$ -					
Operator's Salaries and Wages (5011)	5011	5,888,483	-	-	-	5,888,483					
Operator's Paid Absences (5012)	5012	353,477	-	-	-	353,477					
Other Salaries and Wages (5013)	5013	1,458,559	1,319,137	544,167	2,701,745	6,023,608					
Other Paid Absences (5014)	5014	202,180	130,488	54,459	281,234	668,361					
Fringe Benefits (5015)	5015	2,434,031	397,576	172,845	581,281	3,585,733					
Services (5020)	5020	87,885	692,939	1,221,230	2,635,335	4,637,389					
Materials and Supplies (5030)	5030	-	-	-	-	-					
Fuels and Lubricants (5031)	5031	1,729,344	57,083	-	-	1,786,427					
Tires and Tubes (5032)	5032	99,548	31,818	-	-	131,367					
Other Materials and Supplies (5039)	5039	10,776	1,287,565	114	940	1,299,394					
Utilities (5040)	5040	14,962	-	-	124,187	139,149					
Casualty and Liability Cost (5050)	5050	-	-	-	1,265,419	1,265,419					
Taxes (5060)	5060	-	1,339	-	-	1,339					
Purchased Transportation (5101)	5101	-	-	-	-	-					
Purchased Transportation Filing Separate (5102)	5102	-	-	-	-	-					
Miscellaneous Expenses (5090)	5090	190,503	124,132	228,318	546,291	1,089,243					
Total	_	\$ 12,469,750	\$ 4,042,078	\$ 2,221,132	\$ 8,136,430	\$ 26,869,390					

Capital Area Transit System BATON ROUGE, LOUISIANA ID 60022

Form F-30 - DR PT FY 2021

		FY2021							
	-	VO	VM	FM	GA	_			
		Vehicle Operations	Vehicle Maintenance	Facility Maintenance	General Administration	Total			
Labor (5010)		\$ -	\$ -	\$ -	\$ -	\$ -			
Operator's Salaries and Wages (5011)	5011	-	-	-	-	-			
Operator's Paid Absences (5012)	5012	-	-	-	-	-			
Other Salaries and Wages (5013)	5013	-	93,215	-	93,952	187,167			
Other Paid Absences (5014)	5014	-	9,221	-	19,078	28,299			
Fringe Benefits (5015)	5015	-	28,094	-	29,663	57,758			
Services (5020)	5020	-	-	-	86	86			
Materials and Supplies (5030)	5030	-	-	-	-	-			
Fuels and Lubricants (5031)	5031	184,618	-	-	-	184,618			
Tires and Tubes (5032)	5032	99	-	-	-	99			
Other Materials and Supplies (5039)	5039	-	43,782	-	-	43,782			
Utilities (5040)	5040	-	-	-	10,474	10,474			
Casualty and Liability Cost (5050)	5050	-	-	-	65,836	65,836			
Taxes (5060)	5060	-	-	-	-	-			
Purchased Transportation (5101)	5101	824,763	32,344	34,365	1,130,006	2,021,477			
Purchased Transportation Filing Separate (5102)	5102	-	-	-	-	-			
Miscellaneous Expenses (5090)	5090	-	-		4,075	4,075			
Total	-	\$ 1,009,479	\$ 206,656	\$ 34,365	\$ 1,353,170	\$ 2,603,671			

ID 60022

Form F-40 Operating Expenses Summary FY 2021

	VO			VM	FM			GA	
	Vehi	cle Operations	Veh	icle Maintenance	Facility Mainte	enance	Genera	al Administration	Total
Labor (5010)		<u> </u>			•				
Operators Salaries & Wages (5011)	\$	5,888,483	\$	=	\$	-	\$	-	\$ 5,888,483
Operators Paid Absenses (5012)		353,477		=		-		-	353,477
Other Salaries & Wages (5013)		1,458,559		1,412,352	5	544,167		2,795,696	6,210,775
Other Paid Absenses (5014)		202,180		139,709		54,459		300,313	696,660
Fringe Benefits (5015)		2,434,031		425,670	1	72,845		610,944	3,643,491
Services (5020)		87,885		692,939	1,2	21,230		2,635,421	4,637,476
Materials and Supplies (5030)		-		-		-		-	-
Fuels and Lubricants (5031)		1,913,962		57,083		-		-	1,971,044
Tires and Tubes (5032)		99,647		31,818		-		-	131,466
Other Materials and Supplies (5039)		10,776		1,331,347		114		940	1,343,177
Utilities (5040)		14,962		-		-		134,660	149,622
Casualty and Liability Cost (5050)		-		=		-		1,331,255	1,331,255
Taxes (5060)		-		1,339		-		-	1,339
Purchased Transportation (5101)		824,763		32,344		34,365		1,130,006	2,021,477
Purchased Transportation Filing Separate (5102)		-		-		-		-	-
Miscellaneous Expenses (5090)		190,503		124,131	2	28,318		550,366	1,093,317
Total	\$	13,479,229	\$	4,248,733	\$ 2,2	255,497	\$	9,489,600	\$ 29,473,059
ADA Expenses (5910)									
		Applied		s Not Applied					Expenses
Interest Expenses (5210)	\$	47,389	\$	=	\$	-	\$	-	\$ 47,389
Operating Lease Expenses (5220)		-		-		-		-	-
Capital Leases (5230)		608,884		-		-		-	608,884
Related Parties Lease Agreements (5240)		-		-		-		-	-
Voluntary Non-Exchange Transactions (5250)		-		-		-		-	-
Depreciation Expense (5260)		-		3,128,341		-		-	3,128,341
Amortization of Intangibles (5270)		-		-		-		-	-
Extraordinary and Special Items (5280)		-		-		-		-	-
Other Reconciling Items (5290)		-		-		-		-	
Total Reconciling Items	\$	656,273	\$	3,128,341	\$	-	\$	-	\$ 3,784,614
Americans with Disabilities Act of 1990 (ADA) Related Reconciling									
Items (DR Only) (5920)									
Total Expenses From Puplished Reports for Transit Operations	\$	14,135,502	\$	7,377,074	\$ 2,2	255,497	\$	9,489,600	\$ 33,257,673

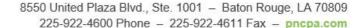
ID 60022

Report 2021 F-60

Financial Statement (F-60)		
Assets (1000)		
Object Class		
Current Assets (1100)		2021
Cash and Cash Equivalents (1110)	\$	5,959,267
Accounts Receivable (1120)		20,679,451
Inventory (1130)		706,372
Prepaid Expenses (1140)		179,983
Current Investments and Current Portion of Long-Term Investments (1150)		-
Other Current Assets (1190)		-
Total Current Assets	<u>-</u>	27,525,073
N. (1200)		
Noncurrent Assets (1200)		20.077.172
Capital Assets (1210)		20,077,162
Intangible Assets (1220)		-
Capital Lease Receivable (1230)		-
Special Funds (1240)		-
Work In Progress (1250)		-
Investments (1260)		-
Other Noncurrent Assets (1290)		4,436,649
Total Noncurrent Assets		24,513,811
Total Assets	\$	52,038,884
Deferred Outflows of Resources (3100)		1,164,137
Liabilities (2100)		
Current Liabilities (2110)	\$	3,147,790
Short-term Debt and Current Portion of Long-term Debt (2120)	Ψ	623,092
Accrued Liabilites (2130)		757,283
Other Current Liabilities (2190)		889,303
Total Current Liabilities		5,417,468
Total Culton Elabinities		3,117,100
Noncurrent Liabilities (2200)		
Long-Term Debt (2210)		-
Noncurrent Accounts Payables (2220)		-
Capital Lease Obligations (2230)		962,006
Estimated Liabilities (2250)		2,411,512
Other Noncurrent Liabilities (2290)		-
Total Noncurrent Liabilites		3,373,518
Total Liabilities		8,790,986
Deferred Inflows of Resources (3200)		2,747,397
Net Position (3000)	\$	41,664,638

SCHEDULE OF COMPENSATION, BENEFITS, AND OTHER PAYMENTS TO AGENCY HEAD FOR THE YEAR ENDED DECEMBER 31, 2021

Chief Executive Officer	William Deville	
Purpose		 Amount
Salary		\$ 190,819
Benefits - insurance		4,920
		\$ 195,739





A Professional Accounting Corporation

INDEPENDENT AUDITORS' REPORT ON INTERNAL CONTROL OVER FINANCIAL REPORTING AND ON COMPLIANCE AND OTHER MATTERS BASED ON AN AUDIT OF FINANCIAL STATEMENTS PERFORMED IN ACCORDANCE WITH GOVERNMENT AUDITING STANDARDS

To the Board of Commissioners Capital Area Transit System Baton Rouge, Louisiana

We have audited, in accordance with auditing standards generally accepted in the United States of America and the standards applicable to financial audits contained in *Government Auditing Standards*, issued by the Comptroller General of the United States, the financial statements of the business-type activity and the aggregate remaining fund information (the fiduciary fund) of the Capital Area Transit System (the "System"), a component unit of the City of Baton Rouge - Parish of East Baton Rouge, as of and for the year ended December 31, 2021, and the related notes to the financial statements, which collectively comprise the System's basic financial statements, and have issued our report thereon dated June 15, 2023. Our report includes a reference to other auditors who audited the financial statements of the fiduciary fund, as described in our report on the System's financial statements. This report includes our consideration of the results of the other auditors' testing of internal control over financial reporting and compliance and other matters that are reported on separately by those other auditors. However, this report, insofar as it relates to the results of the other auditors, is based solely on the reports of the other auditors.

Internal Control Over Financial Reporting

In planning and performing our audit of the financial statements, we considered the System's internal control over financial reporting (internal control) to determine the audit procedures that are appropriate in the circumstances for the purpose of expressing our opinions on the financial statements, but not for the purpose of expressing an opinion on the effectiveness of the System's internal control. Accordingly, we do not express an opinion on the effectiveness of the System's internal control.

Our consideration of internal control was for the limited purpose described in the preceding paragraph and was not designed to identify all deficiencies in internal control that might be material weaknesses or significant deficiencies and therefore, material weaknesses or significant deficiencies may exist that have not been identified. However, as described in the accompanying schedule of findings and questioned costs, we identified certain deficiencies in internal control that we consider to be material weaknesses and significant deficiencies.

A *deficiency in internal control* exists when the design or operation of a control does not allow management or employees, in the normal course of performing their assigned functions, to prevent, or detect and correct, misstatements on a timely basis. A *material weakness* is a deficiency, or combination of deficiencies, in internal control, such that there is a reasonable possibility that a material misstatement of the entity's financial statements will not be prevented, or detected and corrected, on a timely basis. We consider the deficiency described in the accompanying schedule of findings and questioned costs as item 2021-005 to be a material weakness.



A *significant deficiency* is a deficiency, or a combination of deficiencies, in internal control that is less severe than a material weakness, yet important enough to merit attention by those charged with governance. We consider the deficiencies described in the accompanying schedule of findings and questioned costs as items 2021-001, 2021-002, and 2021-003 to be significant deficiencies.

Report on Compliance and Other Matters

As part of obtaining reasonable assurance about whether the System's financial statements are free from material misstatement, we performed tests of its compliance with certain provisions of laws, regulations, contracts, and grant agreements, noncompliance with which could have a direct and material effect on the financial statements. However, providing an opinion on compliance with those provisions was not an objective of our audit and, accordingly, we do not express such an opinion. The results of our tests disclosed an instance of noncompliance or other matters that are required to be reported under *Government Auditing Standards* and which is described in the accompanying schedule of findings and questioned costs as item 2021-004.

The System's Response to Findings

Government Auditing Standards requires the auditor to perform limited procedures on the System's response to the findings identified in our audit and described in the accompanying schedule of findings and questioned costs. The System's response was not subjected to the other auditing procedures applied in the audit of the financial statements and, accordingly, we express no opinion on the response.

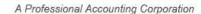
Purpose of this Report

The purpose of this report is solely to describe the scope of our testing of internal control and compliance and the results of that testing, and not to provide an opinion on the effectiveness of the System's internal control or on compliance. This report is an integral part of an audit performed in accordance with *Government Auditing Standards* in considering the System's internal control and compliance. Accordingly, this communication is not suitable for any other purpose.

Baton Rouge, Louisiana

ostlethraite & Nesterille

June 15, 2023





INDEPENDENT AUDITORS' REPORT ON COMPLIANCE FOR EACH MAJOR PROGRAM AND ON INTERNAL CONTROL OVER COMPLIANCE REQUIRED BY THE UNIFORM GUIDANCE

To the Board of Commissioners Capital Area Transit System Baton Rouge, Louisiana

Report on Compliance for Each Major Federal Program

We have audited the Capital Area Transit System's (the "System") compliance with the types of compliance requirements identified as subject to audit in the *OMB Compliance Supplement* that could have a direct and material effect on each of the System's major federal programs for the year ended December 31, 2021. The System's major federal program is identified in the summary of auditor's results section of the accompanying schedule of findings and questioned costs.

Qualified Opinion on Federal Transit Cluster

In our opinion, except for the noncompliance described in the Basis for Qualified Opinion section of our report, the System complied, in all material respects, with the types of compliance requirements referred to above that could have a direct and material effect on the Federal Transit Cluster for the year ended December 31, 2021.

Basis for Qualified Opinion on the Federal Transit Cluster

We conducted our audit of compliance in accordance with auditing standards generally accepted in the United States of America; the standards applicable to financial audits contained in *Government Auditing Standards* issued by the Comptroller General of the United States; and the audit requirements of Title 2 U.S. *Code of Federal Regulations Part 200, Uniform Administrative Requirements, Cost Principles, and Audit Requirements for Federal Awards* (Uniform Guidance). Our responsibilities under those standards and the Uniform Guidance are further described in the Auditor's Responsibilities for the Audit of Compliance section of our report.

We are required to be independent of the System and to meet our other ethical responsibilities, in accordance with relevant ethical requirements relating to our audit. We believe that the audit evidence we have obtained is sufficient and appropriate to provide a basis for our opinion on compliance for each major federal program. Our audit does not provide a legal determination of the System's compliance with the compliance requirements referred to above.

Matter Giving Rise to Qualified Opinion on Federal Transit Cluster

As described in the accompanying schedule of findings and questioned costs, the System did not comply with requirements regarding Assistance Listing No. 20.507 Transit Formula Grants as described in finding number 2021-006 for Procurement.

Compliance with such requirements is necessary, in our opinion, for the System to comply with the requirements applicable to that program.



Responsibilities of Management for Compliance

Management is responsible for compliance with the requirements referred to above and for the design, implementation, and maintenance of effective internal control over compliance with the requirements of laws, statutes, regulations, rules, and provisions of contracts or grant agreements applicable to the System's federal programs.

Auditors' Responsibilities for the Audit of Compliance

Our objectives are to obtain reasonable assurance about whether material noncompliance with the compliance requirements referred to above occurred, whether due to fraud or error, and express an opinion on the System's compliance based on our audit. Reasonable assurance is a high level of assurance but is not absolute assurance and therefore is not a guarantee that an audit conducted in accordance with generally accepted auditing standards, Government Auditing Standards, and the Uniform Guidance will always detect material noncompliance when it exists. The risk of not detecting material noncompliance resulting from fraud is higher than for that resulting from error, as fraud may involve collusion, forgery, intentional omissions, misrepresentations, or the override of internal control. Noncompliance with the compliance requirements referred to above is considered material if there is a substantial likelihood that, individually or in the aggregate, it would influence the judgment made by a reasonable user of the report on compliance about the System's compliance with the requirements of each major federal program as a whole.

In performing an audit in accordance with generally accepted auditing standards, *Government Auditing Standards*, and the Uniform Guidance, we:

- Exercise professional judgment and maintain professional skepticism throughout the audit.
- Identify and assess the risks of material noncompliance, whether due to fraud or error, and design and perform audit procedures responsive to those risks. Such procedures include examining, on a test basis, evidence regarding the System's compliance with the compliance requirements referred to above and performing such other procedures as we considered necessary in the circumstances.
- Obtain an understanding of the System's internal control over compliance relevant to the audit in order to
 design audit procedures that are appropriate in the circumstances and to test and report on internal control
 over compliance in accordance with the Uniform Guidance, but not for the purpose of expressing an
 opinion on the effectiveness of the System's internal control over compliance. Accordingly, no such
 opinion is expressed.

We are required to communicate with those charged with governance regarding, among other matters, the planned scope and timing of the audit and any significant deficiencies and material weaknesses in internal control over compliance that we identified during the audit.

Other Matters

Government Auditing Standards requires the auditor to perform limited procedures on the System's response to the noncompliance findings identified in our compliance audit described in the accompanying schedule of findings and questioned costs. The System's response was not subjected to the other auditing procedures applied in the audit of compliance and, accordingly, we express no opinion on the response.



Report on Internal Control over Compliance

Our consideration of internal control over compliance was for the limited purpose described in the Auditors' Responsibilities for the Audit of Compliance section above and was not designed to identify all deficiencies in internal control over compliance that might be material weaknesses or significant deficiencies in internal control over compliance that might be material weaknesses or significant deficiencies in internal control over compliance and therefore, material weaknesses or significant deficiencies may exist that were not identified. However, as discussed below, we did identify certain deficiencies in internal control over compliance that we consider to be a material weakness and a significant deficiency.

A deficiency in internal control over compliance exists when the design or operation of a control over compliance does not allow management or employees, in the normal course of performing their assigned functions, to prevent, or detect and correct, noncompliance with a type of compliance requirement of a federal program on a timely basis. A material weakness in internal control over compliance is a deficiency, or a combination of deficiencies, in internal control over compliance, such that there is a reasonable possibility that material noncompliance with a type of compliance requirement of a federal program will not be prevented, or detected and corrected, on a timely basis. We consider the deficiency in internal control over compliance described in the accompanying schedule of findings and questioned costs as item 2021-007 to be a material weakness.

A significant deficiency in internal control over compliance is a deficiency, or a combination of deficiencies, in internal control over compliance with a type of compliance requirement of a federal program that is less severe than a material weakness in internal control over compliance, yet important enough to merit attention by those charged with governance. We consider the deficiencies in internal control described in the accompanying schedule of findings and questioned costs as items 2021-006 and 2021-008 to be significant deficiencies.

Our audit was not designed for the purpose of expressing an opinion on the effectiveness of internal control over compliance. Accordingly, no such opinion is expressed.

Government Auditing Standards requires the auditor to perform limited procedures on the System's response to the internal control over compliance findings identified in our audit described in the accompanying schedule of findings and questioned costs. The System's response was not subjected to the other auditing procedures applied in the audit of compliance and, accordingly, we express no opinion on the response.

The purpose of this report on internal control over compliance is solely to describe the scope of our testing of internal control over compliance and the results of that testing based on the requirements of the Uniform Guidance. Accordingly, this report is not suitable for any other purpose.

Baton Rouge, Louisiana

Postlethraite & Nesterille

June 15, 2023

SCHEDULE OF EXPENDITURES OF GRANT AWARDS FOR THE YEAR ENDED DECEMBER 31, 2021

Federal Grantor/ Program Title	Assistance Listing Project Number Number			penditures	Passed through to Sub-recipients		
Federal Transportation Administration							
Federal Transit Cluster:							
Federal Transit - Formula Grants:							
2013 Formula Grant	20.507	LA-90-X404	\$	52,894	\$	_	
2015 (Section 5307) Formula Grant	20.507	LA-90-X437	•	400,000	•	_	
2015 STP Funds for Shelter Project	20.507	LA-95-X010		1,893		-	
2016 (Section 5307) Formula Grant	20.507	LA-2016-026		120,000		-	
2017 CMAQ Funding	20.507	LA-2017-028		1,424,745		-	
2018 (Section 5307) Formula Grant	20.507	LA-2019-007		69,895		-	
2019 (Section 5307) Formula Grant	20.507	LA-2019-030		11,943		-	
2020 (Section 5307) Formula Grant	20.507	LA-2021-017		2,393,417		-	
COVID-19 2021 (Section 5307) CRRSAA Operating Grant	20.507	LA-2021-009		3,687,479		-	
Total Federal Transit - Formula Grants				8,162,266			
Bus and Bus Facilities Formula Program:							
2019 Section 5339 Formula Apportionment	20.526	LA-2019-029		96,135		_	
2020 Section 5339 Formula Apportionment	20.526	LA-2021-003		538,371		-	
Total Bus and Bus Facilities Formula Program				634,506		-	
Total Federal Transit Cluster				8,796,772			
Public Transportation Innovation							
2020 Accelerating Innovative Mobility (AIM)	20.530	LA-2021-008		138,833		_	
Total Public Transportation Innovation			-	138,833		-	
•				<u> </u>			
Total Federal Expenditures			\$	8,935,605	\$	<u>-</u> _	

See Notes to Schedule of Expenditures of Federal Awards.

CAPITAL AREA TRANSIT SYSTEM NOTES TO SCHEDULE OF EXPENDITURES OF FEDERAL AWARDS DECEMBER 31, 2021

NOTE A – BASIS OF PRESENTATION

The accompanying schedule of expenditures of federal awards includes the federal grant activity of Capital Area Transit System and is presented on the modified accrual basis of accounting. The information in this schedule is presented in accordance with the requirements of Title 2 U.S. Code of Federal Regulations Part 200, Uniform Administrative Requirements, Cost Principles, and Audit Requirements for Federal Awards (Uniform Guidance). Therefore, some amounts presented in this schedule may differ from amounts presented in, or used in the preparation of, the basic financial statements.

NOTE B – DE MINIMIS COST RATE

During the year ended December 31, 2021, the Capital Area Transit System did not elect to use the 10% de minimis cost rate as covered in §200.414 of the Uniform Guidance.

NOTE C – AMOUNTS PASSED THROUGH TO SUBRECIPIENTS

During the year ended December 31, 2021, the Capital Area Transit System did not pass through any federal funding to subrecipients.

NOTE D – RECONCILIATION TO THE BASIC FINANCIAL STATEMENTS

The following is a reconciliation of the Schedule of Expenditures of Federal Awards (SEFA) to the basic financial statements:

Federal operating subsidy	\$ 6,080,896
Planning and technical study grants	69,895
Capital contributions	 2,784,814
Total expenditures of federal awards	\$ 8,935,605

A. Summary of Auditor's Results

Financial Statements

Type of auditor's report issued:

Unmodified

Material weaknesses identified? Yes Significant deficiencies identified? Yes

Noncompliance material to the financial statements noted? Yes

Federal Awards

Internal control over major programs:

Material weaknesses identified? Yes Significant deficiencies identified? Yes

Type of auditor's report issued on compliance for major programs: Qualified

Any audit findings disclosed that are required to be reported in accordance with 2 CFR §200.516(a)?

Yes

Identification of major programs:

Assistance Listing Number Name of Federal Program or Cluster

Federal Transit Cluster:

20.507 Transit Formula Grants

20.526 Section 5339 Formula Apportionment

Dollar threshold used to distinguish between type A and type B programs: \$750,000

Auditee qualified as low-risk auditee?

B. Financial Statements Findings

2021-001 Recordkeeping Associated with Employee Leave

Criteria: To ensure the accuracy of the compensated absences liability and to verify that

employees are allowed to take leave only for time earned, procedures and controls should

be implemented to ensure that leave time is tracked and reviewed each pay period.

Condition: This is a partially repeated finding from 2018, 2019, and 2020. Accurate and complete

reporting is not maintained to document the accrued leave.

Cause: The reporting of accrued leave is not being maintained and updated in a timely manner.

Effect: The liability associated with this benefit is not being accurately reflected in the financial

reports of the System.

Recommendation: We recommend that for financial reporting purposes those amounts should be updated

and journal entries recorded monthly.

View of

Responsible Official:

The agency will update the payroll and reporting process and procedures, to include annual year end updates; performed by the payroll processor and the accounting

manager.

B. Financial Statements Findings (continued)

2021-002 Documentation of Approved Pay Rates in Payroll File

Criteria: Establishment of a payroll file enables accounting personnel to pay the employee without

accessing employee confidential information which is maintained in a personnel file. Accounting and Finance personnel can keep payroll records in a secure location. Proper internal controls to ensure proper payment to employees would require that payroll files

be updated with proper documentation to support wage rates paid to personnel.

Condition: This is a repeat finding from 2018, 2019, and 2020. During our testing of internal

controls over payroll, we noted for 10 out of 40 individuals selected for testing, no documentation existed for the approval of the current rate of pay. We were able to verify the pay rates appeared appropriate through other audit procedures such as review of the

positions and comparison of pay rates to prior year records.

Cause: Turnover in key personnel in the human resources and finance departments resulted in

the lack of documentation in payroll files.

Effect: The System is unable to demonstrate that wages paid to all of its employees is

appropriately approved.

Recommendation: We recommend that the System adopt written policies and procedures to ensure that

documentation of approved pay rates is maintained.

View of

Responsible Official:

CATS will adopt new written policies and procedures to ensure the documentation proof of payrates are maintained. The new system of record will have the ability to maintain and track all pay updates/changes.

B. Financial Statements Findings (continued)

2021-003 Maintenance of Pension Plan Census Data

Criteria: The Capital Area Transit System Employees' Pension Trust Fund (the Plan) exists for the

benefit of current and former System employees who are members of the Plan. The System funds the plan based on actuarially determined amounts and recognizes a net pension liability or asset based on the actuarially determined liability of the benefits less the net position of the Plan. At the end of the calendar year 2021, a net pension asset was recorded by the System. To ensure the accuracy of the net pension asset and related deferrals associated with the pension benefits, procedures and controls should be established and implemented to ensure that census data for pension plan participants is tracked and reviewed on a regular basis and includes a reconciliation of internal data with

that maintained by the pension plan actuary in the valuation of these future benefits.

Condition: This is a repeat finding from 2018, 2019, and 2020. While performing procedures over

census data information, we noted that an accurate and complete census data file of active participants is not maintained by the System. The System is relying on the census data maintained by a third-party administrator in order to ensure the accuracy of the net

pension asset and related deferrals associated with pension benefits.

In addition, supporting documentation was not available to verify the eligibility of 2 of 25

active employees tested.

Cause: The System has relied on the plan actuary to maintain this information by providing them

with new participants and notifying them of terminations. There is no reconciliation by the System of the active file maintained by the plan actuary to ensure completeness of the

data used in the valuation of these future pension benefits.

Effect: Without ensuring the file used by the plan actuary is accurate, the valuation performed by

the plan actuary may be misstated and the amount of the net pension liability or asset

recognized by the System incorrect.

Recommendation: We recommend that the System adopt written procedures and develop appropriate

internal controls to ensure that census data for pension plan participants is tracked and

reviewed on a regular basis including reconciling with the pension plan actuary.

View of Responsible Official:

Adopting new written procedures with appropriate controls. Working directly with the

pension plan actuary to reconcile on a monthly basis.

B. Financial Statements Findings (continued)

2021-004 Violation of State Bid Law

Criteria: Louisiana Revised Statute 38:2212 requires that, when suspending bid law in response to

a declared emergency, that the emergency be certified by the public entity at a public meeting. Bid law may then be waived provided that notice was given to the public by publishing in the official journal within 10 days of declaring the public emergency. Louisiana Revised Statute 38:321 provides for public entity's to piggyback on other public entities' contracts provided, among other requirements, that written consent of the

political subdivision which bid the contract is obtained.

Condition: During our review of key disbursements in 2021 it was noted that, in the aftermath of

Hurricane Ida, that emergency fuel was purchased from a vendor used by the City-Parish of East Baton Rouge. No evidence was noted that the System took the necessary steps to certify the emergency and provide notice in the official journal that bid law was being waived. Additionally, no evidence was noted that written consent of the City-Parish was

obtained to purchase fuel under the contract bid and awarded by the City-Parish.

Cause: The System has not established the proper procedures to ensure compliance with State

bid law in the event of an emergency and the suspension of bid law.

Effect: Without certifying and providing public notice of the suspension of bid law and without

obtaining written consent to piggyback on the City-Parish contract, the System is in

violation of State bid law.

Recommendation: We recommend that the System adopt policies and procedures to ensure that future

emergency purchases are addressed in accordance with State bid law.

View of Responsible Official:

The Agency will adopt policies and procedures to ensure that future emergency

purchases are addressed in accordance with State bid Law. Will continue to maintain

training for procurement staff.

DECEMBER 31, 2021

B. Financial Statements Findings (continued)

2021-005 Completeness of Payroll Liabilities

Criteria: To ensure the accuracy and completeness of the payroll liabilities, procedures and

controls should be implemented to ensure that all liabilities are tracked and recorded each

pay period.

Condition: During fiscal year 2023, the System was notified of certain payroll liabilities due to the

Internal Revenue Service dating back to 2017. Initial notices were received in fiscal year

2020. There was no evidence these liabilities were paid or recorded.

Cause: The System has not established the proper procedures and controls to ensure payroll

liabilities are captured and recorded.

Effect: Without the capturing and recording of the payroll liabilities from the notice(s) provided,

the System's liabilities were materially understated.

Recommendation: We recommend that the System adopt procedures and controls to ensure that future

payroll liabilities are captured and recorded.

View of

Responsible Official:

The Agency will adopt policies and procedures to ensure that future emergency

purchases are addressed in accordance with State bid Law. Will continue to maintain

training for procurement staff.

C. Findings and Questioned Costs for Federal Awards

U.S. Department of Transportation

FEDERAL TRANSIT CLUSTER

20.507 Federal Transit Formula Grant (applies to all grants)

20.526 Section 5339 Formula Apportionment

2021-006 Preparation of Schedule of Expenditures of Federal Awards and Reconciliation of

Grant Revenue

Criteria: The Uniform Guidance Subpart F Section 200.510 requires the preparation of a Schedule

of Expenditures of Federal Awards (SEFA) that includes an accurate reporting of federal awards expended based on the terms and conditions of the grants along with the amount of funds disbursed to subrecipients. In order for the SEFA to be prepared accurately and properly report the amounts expended for federal awards, a system of controls should be in existence that includes the timely preparation and review of the amounts reported on the SEFA. Review of the amounts reported should include a reconciliation of the expenditures under the grants to the grant revenue. Additionally, the reconciliation should take into account grant revenue that is due from the awarding agency for expenditures

incurred during the fiscal year.

Condition: This is a repeat finding from 2019 and 2020. The SEFA provided for audit did not

contain the correct amounts of federal expenditures supported by the accounting system. Additionally, the grant revenue did not include all amounts due from the awarding

agency for expenditures incurred during the fiscal year.

Questioned

Costs: Not applicable.

Cause: The System currently maintains its internal records on a cash basis throughout the year

and year-end reconciliations of federal expenditures to federal grant awards available and remitted are not performed timely enough in order to prepare an accurate and complete

reporting of federal awards expended.

Effect: An inaccurate SEFA may result in incomplete reporting of federal expenditures and non-

compliance with federal regulations with respect to required major program audits and coverage requirements. Grant revenue may not reflect the total revenue within the proper

period.

Recommendation: We recommend the System review its policies and procedures for identifying, recording

and tracking federal expenses and implement tools within the accounting system to properly identify in order to prepare an accurate SEFA. The policies and procedures should include capturing all grant revenue for eligible expenses incurred during the fiscal

year.

C. Findings and Questioned Costs for Federal Awards

U.S. Department of Transportation

FEDERAL TRANSIT CLUSTER

20.507 Federal Transit Formula Grant (applies to all grants)

20.526 Section 5339 Formula Apportionment

2021-006 Preparation of Schedule of Expenditures of Federal Awards and Reconciliation of

Grant Revenue (continued)

View of

Responsible Official:

The Agency will adopt written policies and procedures to allow for the timely draw down and reconciliation of federal expenditures in accordance with the recommendation of the Federal Transit Administration.

C. Findings and Questioned Costs for Federal Awards (continued)

U.S. Department of Transportation

FEDERAL TRANSIT CLUSTER

20.507 Federal Transit Formula Grant (applies to all grants)

20.526 Section 5339 Formula Apportionment

2021-007 Procurement

Criteria: The Uniform Guidance procurement regulations were fully effective as of December 26,

2017. The regulations (§200.320) require, among other things, that procurement for purchases of goods and services follow certain procedures related to obtaining and awarding of contracts based on sealed bid, competitive-, and non-competitive proposals. Additionally, §200.318(d) provides that written policies and procedures must document

the avoidance of the acquisition of unnecessary or duplicative items.

Condition: This is a repeat finding from 2019 and 2020. During our testing of purchases under the

procurement regulations, for 4 out of 16 items selected for testing, the System was unable to provide supporting documentation that these items were procured in accordance with the standards in §200.320. The universe (population) from which the items were selected was all vendor payments in 2021 over \$10,000. This was 16 items totaling approximately \$11,897,000. A portion of these costs are funded through local revenue sources. Additionally, while the System does maintain written policies and procedures related to procurement standards, documentation addressing the acquisition of unnecessary or

duplicative items was not present.

Questioned

Costs: \$1,350,319.

Cause: A material weakness exists in the internal controls over procurement. The System does

not have adequate controls in place to ensure that appropriate supporting documentation is maintained for purchases made under the procurement standards in order to support the obtaining and awarding of contracts based on sealed bid, competitive, and non-competitive proposals. Additionally, written policies and procedures over procurement

were not reviewed to ensure all requirements under these regulations were addressed.

Effect: The System may not be receiving the overall lowest cost for services and supplies

procured by the agency.

Recommendation: We recommend the System implement internal controls to ensure that supporting

documentation is maintained for the procurement of goods and services in accordance with §200.320. Additionally, we recommend that the System enhance its written policies and procedures to ensure that documentation is included regarding the avoidance of the

acquisition of unnecessary or duplicative items.

C. Findings and Questioned Costs for Federal Awards (continued)

U.S. Department of Transportation

FEDERAL TRANSIT CLUSTER

20.507 Federal Transit Formula Grant (applies to all grants)

20.526 Section 5339 Formula Apportionment

2021-007 Procurement (continued)

View of

Responsible Official:

We will create internal procedures that will assist in the developing a complete file inclusive of the required justification for the procurement of goods and services. Further the Agency will develop an inventor system maintained through procurement and operations to avoid unnecessary or duplicative purchases.

C. Findings and Questioned Costs for Federal Awards (continued)

U.S. Department of Transportation

FEDERAL TRANSIT CLUSTER

20.507 Federal Transit Formula Grant (applies to all grants)

20.526 Section 5339 Formula Apportionment

2021-008 Activities Allowed or Unallowed

Allowable Costs/Cost Principles

Criteria: Establishment of a payroll file enables accounting personnel to pay the employee without

accessing employee confidential information which is maintained in a personnel file. Accounting and Finance personnel can keep payroll records in a secure location. Proper internal controls to ensure proper payment to employees would require that payroll files

be updated with proper documentation to support wage rates paid to personnel.

Condition: During our testing of internal controls over payroll, we noted for 10 out of 40 individuals

selected for testing, no documentation existed for the approval of the current rate of pay. We were able to verify the pay rates appeared appropriate through other audit procedures such as review of the positions and comparison of pay rates to prior year records. The

population was all payroll. This is not a statistically valid sample.

Ouestioned

Costs: None.

Cause: Turnover in key personnel in the human resources and finance departments resulted in

the lack of documentation in payroll files.

Effect: The System is unable to demonstrate that wages paid to all of its employees is

appropriately approved.

Recommendation: We recommend that the System adopt written policies and procedures to ensure that

documentation of approved pay rates is maintained.

View of

Responsible Official:

CATS will adopt new written policies and procedures to ensure the documentation proof of payrates are maintained. The new system of record will have the ability to maintain and track all pay updates/changes.

B. Financial Statements Findings

2020-001 Recordkeeping Associated with Employee Leave

Criteria: To ensure the accuracy of the compensated absences liability and to verify that

employees are allowed to take leave only for time earned, procedures and controls should

be implemented to ensure that leave time is tracked and reviewed each pay period.

Condition: This is a repeat finding from the prior year. We noted 16 out of 268 total employees were

allowed to take more than their accrued leave time available resulting in 326 hours of time taken but not yet earned or approximately \$8,000. Additionally, accurate and

complete reporting is not maintained to document the accrued leave.

Cause: The leave time, as calculated and recorded in the payroll system, does not match the pay

structure for the System's operators. This requires that accrued vacation be manually updated in the accounting system. Additionally, management employees are not

reviewing leave time accrued prior to approving requests for leave.

Effect: Employees are allowed to take more than their allotted leave time available and if the

employee is terminated or leaves the System the ability to collect on overpaid wages is unlikely. In addition, the liability associated with this benefit is not being accurately

reflected in the financial reports of the System.

Recommendation: We recommend that the System adopt written procedures and develop appropriate

internal controls to ensure that employees are only allowed to take leave for time earned and that accurate and complete reports are maintained to reflect the compensated absence liability. In addition, for financial reporting purposes those amounts should be updated

and journal entries recorded monthly.

View of

Responsible Official:

Due to the collective bargain agreement, bus operators earn vacation hours based upon their bus route. If a route is more than 8 hours per day, this caused the variance as we initially only accrued 8 hours. We have begun to monitor the routes and employees associated with them and reduced the prior year's errors by 65%. We will continue to

monitor this are in the process of initiating procedures in our new payroll system.

Current status: Not resolved. See repeat finding 2021-001.

B. Financial Statements Findings (continued)

2020-002 Documentation of Approved Pay Rates in Payroll File

Criteria: Establishment of a payroll file enables accounting personnel to pay the employee without

accessing employee confidential information which is maintained in a personnel file. Accounting and Finance personnel can keep payroll records in a secure location. Proper internal controls to ensure proper payment to employees would require that payroll files

be updated with proper documentation to support wage rates paid to personnel.

Condition: This is a repeat finding from the prior year. During our testing of internal controls over

payroll, we noted for 13 out of 40 individuals selected for testing, pay rates did not agree to the supporting documentation in their personal file of the current rate of pay or no documentation existed for the approval of the current rate of pay. We were able to verify the pay rates appeared appropriate through other audit procedures such as comparison of

hire date and pay rates of other employees with similar positions.

Cause: Turnover in key personnel in the human resources and finance departments resulted in

the lack of documentation in payroll files.

Effect: The System is unable to demonstrate that wages being paid to all of its employees is

appropriately approved and in accordance with all union contracted terms.

Recommendation: We recommend that the System adopt written policies and procedures to ensure that

documentation of approved pay rates is maintained.

View of

Responsible Official:

This policy has been discussed with our current staff and brought to the attention of the current Human Resources Director. The department is working on policies and procedures to ensure that all items are checked off on the procedural change and no

changes will be made without proper documentation.

Current status: Not resolved. See repeat finding 2021-002.

B. Financial Statements Findings (continued)

2020-003 Unremitted Contributions for Special Pay Dates

Criteria: According to the Plan Document, all contributions required to fund the defined-benefit

pension plan, on a sound actuarial basis, will be made by the employer and each participating employee as determined under the collective bargaining agreement. Contributions are expressed as a percentage of covered payroll. The contribution rates in effect for the year ended December 31, 2020 were 8% for CATS and 7% for covered

employees.

Condition: There was a special payroll date (4/20/2020) during the year ended December 31, 2020

where contributions were not remitted to the defined-benefit pension plan. Employer and

employee contributions for that date was \$2,022 and \$1,601, respectively.

Cause: The lack of established written policies and procedures and lack of proper training of

personnel resulted in the contributions not being remitted to the defined-benefit pension

plan timely.

Effect: While the defined-benefit pension plan is fully funded, the System is not in compliance

with its fiduciary responsibility or contractual terms to remit contributions to fund the

future retirement benefits of its employees.

Recommendation: We recommend that the CATS' human resources department adopt written procedures to

ensure that all contributions are remitted to the defined-benefit pension plan on a timely basis, and that these written procedures by reviewed with the CATS' human resource department on annual basis. In addition, a reconciliation by finance personnel of covered payroll and required contributions to disbursements made to the defined-benefit pension

plan should occur on a monthly basis.

View of

Responsible Official:

A new Human Resources Director was hired and began to review the current policies and procedures. We began to meet with the administrator of the pension plan to work through some of the past issues and share ideas going forward. We will implement a new policy going forward and make sure that all employees involved are properly trained.

Current status: Resolved.

C. Findings and Questioned Costs for Federal Awards

2020-004 Maintenance of Pension Plan Census Data

Criteria:

The Capital Area Transit System Employees' Pension Trust Fund (the Plan) exists for the benefit of current and former System employees who are members of the Plan. The System funds the plan based on actuarially determined amounts and recognizes a net pension liability or asset based on the actuarially determined liability of the benefits less the net position of the Plan. At the end of the calendar year 2020, a net pension asset was recorded by the System. To ensure the accuracy of the net pension asset and related deferrals associated with the pension benefits, procedures and controls should be established and implemented to ensure that census data for pension plan participants is tracked and reviewed on a regular basis and includes a reconciliation of internal data with that maintained by the pension plan actuary in the valuation of these future benefits.

Condition:

This is partially repeated from the prior year. While performing procedures over census data information, we noted that an accurate and complete census data file of active participants is not maintained by the System. From the 193 active participants listed in the plan actuary census file, 26 were not listed on the census data file provided by the System. For 14 out of the 26, these were appropriately included in the census data file used by the actuary. For 12 out of the 26, these represent individuals who were terminated during the calendar year and for which notification to the Plan was not made by the System. These individuals were not fully vested in the Plan. As such, the valuation assumptions were more conservative (assuming they would receive a lifetime benefit) and may result in a refund to the non-vested participant which is not deemed material to the financial statements.

In addition, the file maintained by the System did not contain all relevant information used by the Plan, including birthdate, marital status, hire date and/or termination date to aid in the actuarial valuation.

Cause:

The System has relied on the plan actuary to maintain this information by providing them with new participants and notifying them of terminations. There is no reconciliation by the System of the active file maintained by the plan actuary to ensure completeness of the data used in the valuation of these future pension benefits.

Effect:

Without ensuring the file used by the plan actuary is accurate, the valuation performed by the plan actuary may be misstated and the amount of the net pension liability or asset recognized by the System incorrect.

Recommendation:

We recommend that the System adopt written procedures and develop appropriate internal controls to ensure that census data for pension plan participants is tracked and reviewed on a regular basis including reconciling with the pension plan actuary.

View of Responsible Official:

Our new policies and procedures will adopt appropriate internal controls for timely review and reconciliation of the data files.

Current status: Not resolved. See repeat finding 2021-003.

C. Findings and Questioned Costs for Federal Awards (continued)

U.S. Department of Transportation

FEDERAL TRANSIT CLUSTER

20.526 Rolling Stock Grants (applies to all grants)

20.507 Federal Transit Formula Grant (applies to all grants)

2020-005 Preparation of Schedule of Expenditures of Federal Awards and Reconciliation of

Grant Revenue

Criteria: The Uniform Guidance Subpart F Section 200.510 requires the preparation of a Schedule

of Expenditures of Federal Awards (SEFA) that includes an accurate reporting of federal awards expended based on the terms and conditions of the grants along with the amount of funds disbursed to subrecipients. In order for the SEFA to be prepared accurately and properly report the amounts expended for federal awards, a system of controls should be in existence that includes the timely preparation and review of the amounts reported on the SEFA. Review of the amounts reported should include a reconciliation of the

expenditures under the grants to the grant revenue.

Condition: The SEFA provided for audit did not contain the correct amounts of federal expenditures

supported by the accounting system.

Questioned

Costs: Not applicable.

Cause: The System currently maintains its internal records on a cash basis throughout the year

and year-end reconciliations of federal expenditures to federal grant awards available and remitted are not performed timely enough in order to prepare an accurate and complete

reporting of federal awards expended.

Effect: An inaccurate SEFA may result in incomplete reporting of federal expenditures and non-

compliance with federal regulations with respect to required major program audits and

coverage requirements.

Recommendation: We recommend the System review its policies and procedures for identifying, recording

and tracking federal expenses and implement tools within the accounting system to

properly identify in order to prepare an accurate SEFA.

View of

Responsible Official:

We are currently writing new procedures for our staff along with a review process by our Accounting Manager. We will educate staff so they understand the information fully and so they can also provide all proper information when requested. We will combine and create a new filing system so that no information is overlooked when it is available.

Current status: Not resolved. See repeat finding 2021-005.

C. Findings and Questioned Costs for Federal Awards (continued)

U.S. Department of Transportation

FEDERAL TRANSIT CLUSTER

20.526 Rolling Stock Grants (applies to all grants)

20.507 Federal Transit Formula Grant (applies to all grants)

2020-006 Procurement

Criteria: The Uniform Guidance procurement regulations were fully effective as of December 26,

2017. The regulations (§200.320) require, among other things, that procurement for purchases of goods and services follow certain procedures related to obtaining and awarding of contracts based on sealed bid, competitive-, and non-competitive proposals. Additionally, §200.318(d) provides that written policies and procedures must document

the avoidance of the acquisition of unnecessary or duplicative items.

Condition: During our testing of purchases under the procurement regulations, for 13 out of 28 items

selected for testing, the System was unable to provide supporting documentation that these items were procured in accordance with the standards in §200.320. The universe (population) from which the items were selected was all vendor payments in 2020 over \$10,000. This was 157 items totaling approximately \$16,396,000. Additionally, while the System does maintain written policies and procedures related to procurement standards, documentation addressing the acquisition of unnecessary or duplicative items was not

present.

Questioned

Costs: Unknown.

Cause: A material weakness exists in the internal controls over procurement. The System does

not have adequate controls in place to ensure that appropriate supporting documentation is maintained for purchases made under the procurement standards in order to support the obtaining and awarding of contracts based on sealed bid, competitive, and non-competitive proposals. Additionally, written policies and procedures over procurement

were not reviewed to ensure all requirements under these regulations were addressed.

Effect: The System may not be receiving the overall lowest cost for services and supplies

procured by the agency.

Recommendation: We recommend the System implement internal controls to ensure that supporting

documentation is maintained for the procurement of goods and services in accordance with §200.320. Additionally, we recommend that the System enhance its written policies and procedures to ensure that documentation is included regarding the avoidance of the

acquisition of unnecessary or duplicative items.

C. Findings and Questioned Costs for Federal Awards (continued)

U.S. Department of Transportation

FEDERAL TRANSIT CLUSTER

20.526 **Rolling Stock Grants (applies to all grants)**

20.507 Federal Transit Formula Grant (applies to all grants)

2020-006 **Procurement (continued)**

View of

Responsible Official:

Our procurement manager has addressed these issues with the current staff and is in the process of preparing new procurement policies and procedures. He has also registered

the procurement department for continued educational classes.

Current status: Not resolved. See repeat finding 2021-006. 2250 Florida Boulevard Baton Rouge, LA 70802 PHONE: 225.389.8920



June 28, 2022

Finding 2021-001
Record Keeping Associated with Employee Leave

<u>Condition</u>: This is a repeat finding from 2018, 2019, and 2020. Accurate and complete reporting is not maintained to document the accrued leave.

<u>Recommendation:</u> We recommend that for financial reporting purposes those amounts should be updated and journal entries recorded monthly

<u>View Of Responsible Official:</u> The Agency had significant turnover in its Accounting and Human Resource department since 2020. The proper procedures and processes were not implemented.

The Agency will update the payroll and reporting process and procedures, to include monthly journal entries and annual year end updates; performed by the payroll processor and the accounting manager.

HR Director Accounting Manager Timeline - 90 days

Finding 2021 -002

Documentation of Approved Pay Rates in Payroll File

<u>Condition:</u> This is a repeat finding from 2018, 2019, and 2020. During our testing of internal controls over payroll, we noted for 10 out of 40 individuals selected for testing, no documentation existed for the approval of the current rate of pay. We were able to verify the pay rates appeared appropriate through other audit procedures such as review of the positions and comparison of pay rates to prior year records.

Recommendation: We recommend that the System adopt written policies and procedures to ensure that documentation of approved pay rates is maintained.

<u>View Of Responsible Official</u>: The Agency experienced significant turnover in its Accounting and Human Resources department since 2020. The proper procedures and processes were not implemented.



Dwana Williams Interim Chief Executive Officer dwilliams@brcats.com 2250 Florida Boulevard Baton Rouge, LA 70802 PHONE: 225.389.8920





CATS will adopt new written policies and procedures to ensure the documentation proof of payrates are maintained. The new system of record will have the ability to maintain and track all pay updates/changes.

HR Director
Accounting Manager
Timeline - 90 days

Finding 2021-003 Maintenance of Pension Plan Census Data

<u>Condition</u>: This is a repeat finding from 2018, 2019, and 2020. While performing procedures over census data information, we noted that an accurate and complete census data file of active participants is not maintained by the System. The System is relying on the census data maintained by a third-party administrator in order to ensure the accuracy of the net pension asset and related deferrals associated with pension benefits. In addition, supporting documentation was not available to verify the eligibility of 2 of 25 active employees tested.

<u>Recommendation:</u> We recommend that the System adopt written procedures and develop appropriate internal controls to ensure that census data for pension plan participants is tracked and reviewed on a regular basis including reconciling with the pension plan actuary.

<u>View Of Responsible Official:</u> The Agency had significant turnover in its Accounting and Human Resources department since 2020. The proper procedures and processes were not implemented.

The Agency will adopt new written procedures with appropriate controls, working directly with the pension plan actuary to reconcile on a monthly basis.

HR Director Accounting Manager Timeline 90 Days

Finding 2021-004
Violation of State Bid Law

<u>Condition</u>: During our review of key disbursements in 2021 it was noted that, in the aftermath of Hurricane Ida, that emergency fuel was purchased from a

2250 Florida Boulevard Baton Rouge, LA 70802 PHONE: 225,389,8920

CONTACT



vendor used by the City-Parish of East Baton Rouge. No evidence was noted that the System took the necessary steps to certify the emergency and provide notice in the official journal that bid law was being waived. Additionally, no evidence was noted that written consent of the City-Parish was obtained to purchase fuel under the contract bid and awarded by the City-Parish.

<u>Recommendation:</u> We recommend that the System adopt policies and procedures to ensure that future emergency purchases are addressed in accordance with State bid law.

<u>View Of Responsible Official:</u> - The Agency will adopt policies and procedures to ensure that future emergency purchases are addressed in accordance with State bid Law. Further we will continue to maintain training for procurement staff.

Finding 2021-005 Completeness of Payroll Liabilities

<u>Condition</u>: During fiscal year 2023, the System was notified of certain payroll liabilities due to the Internal Revenue Service dating back to 2017. Initial notices were received in fiscal year 2020. There was no evidence these liabilities were paid or recorded.

<u>Recommendation</u>: We recommend that the System adopt procedures and controls to ensure that future payroll liabilities are captured and recorded.

<u>View of Responsible Official</u>: The Agency will adopt policies and procedures to ensure that all mail and notices regarding payroll liabilities are received and important information communicated to Accounting.

HR Director Timeline- 90 days

Finding 2021-006 Preparation of Schedule of Expenditures of Federal Awards and Reconciliation of Grant Revenue

Condition: This is a repeat finding from 2019 and 2020. The SEFA provided for audit did not contain the correct amounts of federal expenditures supported by the accounting system. Additionally, the grant revenue did not include all

2250 Florida Boulevard Baton Rouge, LA 70802 PHONE: 225,389,8920

CONTACT



amounts due from the awarding agency for expenditures incurred during the fiscal year.

<u>Recommendation</u>: We recommend the System review its policies and procedures for identifying, recording and tracking federal expenses and implement tools within the accounting system to properly identify in order to prepare an accurate SEFA. The policies and procedures should include capturing all grant revenue for eligible expenses incurred during the fiscal year.

View of Responsible Official:

The Agency experienced significant turnover in its Accounting Department since 2020. The proper procedures and processes were not implemented.

The Agency will adopt written policies and procedures to allow for the timely draw down and reconciliation of federal expenditures in accordance with the recommendation of the Federal Transit Administration.

Grants Manager Timeline - 90 days

Finding 2021-007
Procurement

Condition: This is a repeat finding from 2019 and 2020. During our testing of purchases under the procurement regulations, for 4 out of 16 items selected for testing, the System was unable to provide supporting documentation that these items were procured in accordance with the standards in §200.320. The universe (population) from which the items were selected was all vendor payments in 2021 over \$10,000. This was 16 items totaling approximately \$11,897,000. Additionally, while the System does maintain written policies and procedures related to procurement standards, documentation addressing the acquisition of unnecessary or duplicative items was not present.

Recommendation: We recommend the System implement internal controls to ensure that supporting documentation is maintained for the procurement of goods and services in accordance with §200.320. Additionally, we recommend that the System enhance its written policies and procedures to ensure that documentation is included regarding the avoidance of the acquisition of unnecessary or duplicative items.

2250 Florida Boulevard Baton Rouge, LA 70802 PHONE: 225.389.8920





<u>View of Responsible Official:</u> The Agency adopted policies but failed to update internal controls related to how documentation was developed and maintained in the procurement data base.

We will create internal procedures that will assist in the developing a complete file inclusive of the required justification for the procurement of goods and services. Further the Agency will develop an inventor system maintained through procurement and operations to avoid unnecessary or duplicative purchases.

Procurement Manager Timeline - 90 days

Finding 2021-008 Documentation of Approved Pay Rates in Payroll File

<u>Condition</u>: This is a repeat finding from 2018, 2019, and 2020. During our testing of internal controls over payroll, we noted for 10 out of 40 individuals selected for testing, no documentation existed for the approval of the current rate of pay. We were able to verify the pay rates appeared appropriate through other audit procedures such as review of the positions and comparison of pay rates to prior year records.

<u>Recommendation</u>: We recommend that the System adopt written policies and procedures to ensure that documentation of approved pay rates is maintained.

<u>View Of Responsible Official</u>: The Agency experienced significant turnover in its Accounting and Human Resources department since 2020. The proper procedures and processes were not implemented.

CATS will adopt new written policies and procedures to ensure the documentation proof of payrates are maintained. The new system of record will have the ability to maintain and track all pay updates/changes.

HR Director Accounting Manager Timeline - 90 days